

Agilent ESA-L Series Spectrum Analyzers


Product Overview

When speed and accuracy count as much as your budget

Available in 1.5 GHz, 3 GHz and 26.5 GHz



Speed, accuracy, affordability



^{*} These options are available for an additional charge.

Designed for performance measurements

Your budget is limited – your test equipment doesn't have to be.

Now you can get the speed and accuracy you need and still have money left in your budget. The Agilent ESA-L series portable spectrum analyzers have a remarkable four-millisecond RF sweep time and virtual real-time measurement updates to the display or through GPIB interface. With excellent accuracy and easy, reliable operation, the ESA-L series is full of innovations, such as continuously phase-locked synthesizer, all at a surprisingly low cost.

- Fast measurements
- Accurate results
- · Rugged and reliable
- · Quick and easy to use

Available frequency ranges



Specification summary

	Frequency range 9 kHz to:	Frequency accuracy (at 1 GHz)	Phase noise (10 kHz offset)	Residual FM	Resolution bandwidth range	Maximum amplitude range	Overall amplitude accuracy	Maximum dynamic range (2 nd /3 rd order)	Measurement rate (characteristic)
E4411B E4403B E4408B	1.5 GHz 3 GHz 26.5 GHz	±2 kHz	≤–90 dBc/Hz	≤150 Hz peak-to-peak	1 kHz to 5 MHz	-119 -117 -116 to +30 dBm	±1.1 dB	≥76 dB/83 dB ≥79 dB/83 dB ≥78 dB/82 dB	≥28 updates/sec

For complete specifications, see page 10. Ordering information is shown on page 13.

ESA-L series features and benefits

4-ms RF sweep time	Combined with 28 measurements per second, provides virtual real-time updates. Responsive
4-ins nr sweep unie	display makes circuit adjustment easier, while increasing the probability of intercepting intermittent signals.
High-speed data transfer (GPIB) ²	Fast processing helps reduce measurement time in ATE environments (optional).
Fully synthesized design	Provides continuously phase-locked precision throughout the entire sweep. Improves frequency accuracy, stability, and measurement repeatability, eliminating drift.
Amplitude correction	Calibrates out frequency-related amplitude effects with built-in amplitude correction.
Automatic background alignment	Continuously calibrates the analyzer. Guarantees repeatability over changing temperatures.
85-dB calibrated display range	Allows simultaneous display of large and small signals.
Built-in tracking generator ²	Combines spectrum and scalar test capability in a single instrument (optional). Synthesized design eliminates tracking drift (E4411B only). One-button normalize function for quick setup.
5-dB step attenuator	Optimizes distortion-free dynamic range.
Built-in frequency counter	With 1 Hz resolution, minimizes the need for an external frequency counter.
Fast warm-up	Provides full measurement accuracy after just five minutes.
Snap-on battery ²	Eliminates the restrictions of power cords.
Rubber-encased front and rear frames	Provides impact protection in the field.
12 Vdc power cable ²	Combined with louvered air vents, allows operation in diverse weather conditions. Allows direct operation from automotive and truck batteries.
12 Vdc power cable ² Ease-of-use	· · · · · · · · · · · · · · · · · · ·
12 Vdc power cable ² Ease-of-use Large, monochrome VGA display with output	Allows direct operation from automotive and truck batteries. 16.8 cm, high-resolution VGA monochrome display with wide viewing angle makes detailed observations easy. Includes 15-pin VGA rear output connector for external monitor.
12 Vdc power cable ² Ease-of-use Large, monochrome VGA display with output	Allows direct operation from automotive and truck batteries. 16.8 cm, high-resolution VGA monochrome display with wide viewing angle makes detailed observations easy. Includes 15-pin VGA rear output connector for external monitor. Supports output to the most popular printers (optional).
12 Vdc power cable ² Ease-of-use Large, monochrome VGA display with output Parallel port ²	Allows direct operation from automotive and truck batteries. 16.8 cm, high-resolution VGA monochrome display with wide viewing angle makes detailed observations easy. Includes 15-pin VGA rear output connector for external monitor. Supports output to the most popular printers (optional). Makes saving and moving measurement results to your PC quick and easy.
12 Vdc power cable ² Ease-of-use Large, monochrome VGA display with output Parallel port ² Disk drive	Allows direct operation from automotive and truck batteries. 16.8 cm, high-resolution VGA monochrome display with wide viewing angle makes detailed observations easy. Includes 15-pin VGA rear output connector for external monitor. Supports output to the most popular printers (optional). Makes saving and moving measurement results to your PC quick and easy. Save set-up and measurement time with one-button RF power measurements for all major 2G/3G formats
Ease-of-use Large, monochrome VGA display with output Parallel port ² Disk drive One-button measurements	Allows direct operation from automotive and truck batteries. 16.8 cm, high-resolution VGA monochrome display with wide viewing angle makes detailed observations easy. Includes 15-pin VGA rear output connector for external monitor. Supports output to the most popular printers (optional). Makes saving and moving measurement results to your PC quick and easy. Save set-up and measurement time with one-button RF power measurements for all major 2G/3G formats Featured are multi-offset Adjacent Channel Power (ACPR), burst power, Occupied Bandwidth (OBW), channel
Ease-of-use Large, monochrome VGA display with output Parallel port ² Disk drive One-button measurements AM demodulation	Allows direct operation from automotive and truck batteries. 16.8 cm, high-resolution VGA monochrome display with wide viewing angle makes detailed observations easy. Includes 15-pin VGA rear output connector for external monitor. Supports output to the most popular printers (optional). Makes saving and moving measurement results to your PC quick and easy. Save set-up and measurement time with one-button RF power measurements for all major 2G/3G formats Featured are multi-offset Adjacent Channel Power (ACPR), burst power, Occupied Bandwidth (OBW), channe power, harmonics table and 10 peak tables.
Ease-of-use Large, monochrome VGA display with output Parallel port ² Disk drive One-button measurements AM demodulation 200 trace or instrument state files	Allows direct operation from automotive and truck batteries. 16.8 cm, high-resolution VGA monochrome display with wide viewing angle makes detailed observations easy. Includes 15-pin VGA rear output connector for external monitor. Supports output to the most popular printers (optional). Makes saving and moving measurement results to your PC quick and easy. Save set-up and measurement time with one-button RF power measurements for all major 2G/3G format: Featured are multi-offset Adjacent Channel Power (ACPR), burst power, Occupied Bandwidth (OBW), channe power, harmonics table and 10 peak tables. Combines with the built-in speaker for tune and listen applications. Provides internal storage of measurement data and setups for future analysis or comparison.
Ease-of-use Large, monochrome VGA display with output Parallel port ² Disk drive One-button measurements AM demodulation 200 trace or instrument state files	Allows direct operation from automotive and truck batteries. 16.8 cm, high-resolution VGA monochrome display with wide viewing angle makes detailed observations easy. Includes 15-pin VGA rear output connector for external monitor. Supports output to the most popular printers (optional). Makes saving and moving measurement results to your PC quick and easy. Save set-up and measurement time with one-button RF power measurements for all major 2G/3G formats Featured are multi-offset Adjacent Channel Power (ACPR), burst power, Occupied Bandwidth (OBW), channe power, harmonics table and 10 peak tables. Combines with the built-in speaker for tune and listen applications. Provides internal storage of measurement data and setups for future analysis or comparison. Provides digital resolution of measurement details through peak search, delta markers, marker table and carrier-to-noise ratio. Signal track keeps unstable signals centered on the
Ease-of-use Large, monochrome VGA display with output Parallel port ² Disk drive One-button measurements AM demodulation 200 trace or instrument state files Marker functions	Allows direct operation from automotive and truck batteries. 16.8 cm, high-resolution VGA monochrome display with wide viewing angle makes detailed observations easy. Includes 15-pin VGA rear output connector for external monitor. Supports output to the most popular printers (optional). Makes saving and moving measurement results to your PC quick and easy. Save set-up and measurement time with one-button RF power measurements for all major 2G/3G formats Featured are multi-offset Adjacent Channel Power (ACPR), burst power, Occupied Bandwidth (0BW), channe power, harmonics table and 10 peak tables. Combines with the built-in speaker for tune and listen applications. Provides internal storage of measurement data and setups for future analysis or comparison. Provides digital resolution of measurement details through peak search, delta markers, marker table and carrier-to-noise ratio. Signal track keeps unstable signals centered on the screen while band power calculates total power between user-defined limits.
Ease-of-use Large, monochrome VGA display with output Parallel port ² Disk drive One-button measurements AM demodulation 200 trace or instrument state files Marker functions Softkey/hardkey interface	Allows direct operation from automotive and truck batteries. 16.8 cm, high-resolution VGA monochrome display with wide viewing angle makes detailed observations easy. Includes 15-pin VGA rear output connector for external monitor. Supports output to the most popular printers (optional). Makes saving and moving measurement results to your PC quick and easy. Save set-up and measurement time with one-button RF power measurements for all major 2G/3G formats Featured are multi-offset Adjacent Channel Power (ACPR), burst power, Occupied Bandwidth (0BW), channe power, harmonics table and 10 peak tables. Combines with the built-in speaker for tune and listen applications. Provides internal storage of measurement data and setups for future analysis or comparison. Provides digital resolution of measurement details through peak search, delta markers, marker table and carrier-to-noise ratio. Signal track keeps unstable signals centered on the screen while band power calculates total power between user-defined limits. Provides a simple user interface while retaining access to sophisticated features.
Ease-of-use Large, monochrome VGA display with output Parallel port ² Disk drive One-button measurements AM demodulation 200 trace or instrument state files Marker functions Softkey/hardkey interface Built-in help button with function display	Allows direct operation from automotive and truck batteries. 16.8 cm, high-resolution VGA monochrome display with wide viewing angle makes detailed observations easy. Includes 15-pin VGA rear output connector for external monitor. Supports output to the most popular printers (optional). Makes saving and moving measurement results to your PC quick and easy. Save set-up and measurement time with one-button RF power measurements for all major 2G/3G formats Featured are multi-offset Adjacent Channel Power (ACPR), burst power, Occupied Bandwidth (OBW), channe power, harmonics table and 10 peak tables. Combines with the built-in speaker for tune and listen applications. Provides internal storage of measurement data and setups for future analysis or comparison. Provides digital resolution of measurement details through peak search, delta markers, marker table and carrier-to-noise ratio. Signal track keeps unstable signals centered on the screen while band power calculates total power between user-defined limits. Provides a simple user interface while retaining access to sophisticated features. Eliminates carrying manuals into the field to determine keypad and softkey functions.
Ease-of-use Large, monochrome VGA display with output Parallel port ² Disk drive One-button measurements AM demodulation 200 trace or instrument state files Marker functions Softkey/hardkey interface Built-in help button with function display Limit lines	Allows direct operation from automotive and truck batteries. 16.8 cm, high-resolution VGA monochrome display with wide viewing angle makes detailed observations easy. Includes 15-pin VGA rear output connector for external monitor. Supports output to the most popular printers (optional). Makes saving and moving measurement results to your PC quick and easy. Save set-up and measurement time with one-button RF power measurements for all major 2G/3G formats Featured are multi-offset Adjacent Channel Power (ACPR), burst power, Occupied Bandwidth (OBW), channe power, harmonics table and 10 peak tables. Combines with the built-in speaker for tune and listen applications. Provides internal storage of measurement data and setups for future analysis or comparison. Provides digital resolution of measurement details through peak search, delta markers, marker table and carrier-to-noise ratio. Signal track keeps unstable signals centered on the screen while band power calculates total power between user-defined limits. Provides a simple user interface while retaining access to sophisticated features. Eliminates carrying manuals into the field to determine keypad and softkey functions. Built-in-limit lines and pass/fail messages simplify testing.
Ease-of-use Large, monochrome VGA display with output Parallel port ² Disk drive One-button measurements AM demodulation 200 trace or instrument state files Marker functions Softkey/hardkey interface Built-in help button with function display Limit lines Built-in clock/calendar	Allows direct operation from automotive and truck batteries. 16.8 cm, high-resolution VGA monochrome display with wide viewing angle makes detailed observations easy. Includes 15-pin VGA rear output connector for external monitor. Supports output to the most popular printers (optional). Makes saving and moving measurement results to your PC quick and easy. Save set-up and measurement time with one-button RF power measurements for all major 2G/3G formats Featured are multi-offset Adjacent Channel Power (ACPR), burst power, Occupied Bandwidth (OBW), channe power, harmonics table and 10 peak tables. Combines with the built-in speaker for tune and listen applications. Provides internal storage of measurement data and setups for future analysis or comparison. Provides digital resolution of measurement datails through peak search, delta markers, marker table and carrier-to-noise ratio. Signal track keeps unstable signals centered on the screen while band power calculates total power between user-defined limits. Provides a simple user interface while retaining access to sophisticated features. Eliminates carrying manuals into the field to determine keypad and softkey functions. Built-in-limit lines and pass/fail messages simplify testing. Provides storage of time stamps and printed data.
Ease-of-use Large, monochrome VGA display with output Parallel port ² Disk drive One-button measurements AM demodulation 200 trace or instrument state files Marker functions Softkey/hardkey interface Built-in help button with function display Limit lines Built-in clock/calendar Automatic overload protection	Allows direct operation from automotive and truck batteries. 16.8 cm, high-resolution VGA monochrome display with wide viewing angle makes detailed observations easy. Includes 15-pin VGA rear output connector for external monitor. Supports output to the most popular printers (optional). Makes saving and moving measurement results to your PC quick and easy. Save set-up and measurement time with one-button RF power measurements for all major 2G/3G formats Featured are multi-offset Adjacent Channel Power (ACPR), burst power, Occupied Bandwidth (OBW), channe power, harmonics table and 10 peak tables. Combines with the built-in speaker for tune and listen applications. Provides internal storage of measurement data and setups for future analysis or comparison. Provides digital resolution of measurement details through peak search, delta markers, marker table and carrier-to-noise ratio. Signal track keeps unstable signals centered on the screen while band power calculates total power between user-defined limits. Provides a simple user interface while retaining access to sophisticated features. Eliminates carrying manuals into the field to determine keypad and softkey functions. Built-in-limit lines and pass/fail messages simplify testing.
Rain-resistant front panel 12 Vdc power cable² Ease-of-use Large, monochrome VGA display with output Parallel port² Disk drive One-button measurements AM demodulation 200 trace or instrument state files Marker functions Softkey/hardkey interface Built-in help button with function display Limit lines Built-in clock/calendar Automatic overload protection Automatic printer setup IntuiLink software	Allows direct operation from automotive and truck batteries. 16.8 cm, high-resolution VGA monochrome display with wide viewing angle makes detailed observations easy. Includes 15-pin VGA rear output connector for external monitor. Supports output to the most popular printers (optional). Makes saving and moving measurement results to your PC quick and easy. Save set-up and measurement time with one-button RF power measurements for all major 2G/3G formats Featured are multi-offset Adjacent Channel Power (ACPR), burst power, Occupied Bandwidth (OBW), channe power, harmonics table and 10 peak tables. Combines with the built-in speaker for tune and listen applications. Provides internal storage of measurement data and setups for future analysis or comparison. Provides digital resolution of measurement details through peak search, delta markers, marker table and carrier-to-noise ratio. Signal track keeps unstable signals centered on the screen while band power calculates total power between user-defined limits. Provides a simple user interface while retaining access to sophisticated features. Eliminates carrying manuals into the field to determine keypad and softkey functions. Built-in-limit lines and pass/fail messages simplify testing. Provides storage of time stamps and printed data. Protects RF input from overly large signals (only available on the 1.5 GHz E4411B).

The ESA-L series now comes with a standard THREE-YEAR warranty!

^{1.} For higher performance requirements, Agilent also offers the ESA-E series of spectrum analyzers. With its cardcage architecture, the ESA-E series is an investment in a flexible platform and a wider range of options, such as narrow-resolution bandwidth filters for viewing closely spaced signals and a built-in high-gain, low-noise preamplifier for better sensitivity measurements. For more information, order the ESA family literature shown on page 13.

^{2.} These options are available for an additional charge.

Eliminate measurement speed bottlenecks



With a combination of performance, speed and accuracy at an affordable price, the ESA-L series is ideal for manufacturing.

Increase manufacturing throughput

Get real-time measurement feedback for circuit tuning and adjustment with up to 28 measurement updates per second and 4-millisecond RF sweep time.

Speed up manual or automated testing with built-in limits lines and easy-to-interpret pass/fail messages.

The ESA-L series is SCPI-compliant (Standard Commands for Programmable Instruments) and reduces test time by automating repetitive measurements using the GPIB interface and VXIplug&play drivers.

Decrease training time

Save training time with the easy-to-use hardkey/softkey interface.

Reduce operator uncertainty with the easy-to-view, high-resolution digital display and numeric marker readouts.

View large and small signals simultaneously on screen with 85-dB calibrated display range.

Enlarge the display by removing the softkey interface or connecting to an external VGA monitor.

Increase measurement confidence and reliability

With ±1.1 dB amplitude accuracy, the ESA-L series instruments are fully synthesized and phase locked over the entire sweep for frequency accuracy, stability and repeatability.

Automatic background alignment improves accuracy and offers continuous calibration to assure measurement accuracy.

The ESA-L series is manufactured in an ISO 9001-registered facility to Agilent's exacting standards.

Easy, worry-free field measurements





Designed for field applications, the ESA-L series provides accurate performance in a wide variety of environments.

Take lab-grade performance into the field

Get fully synthesized performance in a rugged portable package for lasting accuracy in tough environments.

Continuous background alignment provides accuracy over varying temperatures.

The analyzer conforms to the environmental specifications of MIL-PRF-28800F class 3.

Built-in help eliminates need to carry manuals into the field.

Calibrated field measurements in just FIVE minutes!

Easy-to-use, portable performance.

Snap-on rechargeable battery for up to 1.9 hours of cordless operation (optional).


12 Vdc power cable for running the analyzer on a vehicle battery (optional).

Built-in tracking generator and frequency counter means less equipment to carry (optional).

Flexible tilt handle for optimum viewing angles on the bench or floor.

Easy data transfer to a computer with built-in floppy disk drive.

Research and development



Now you don't have to buy a high-priced spectrum analyzer to get advanced technology on every engineer's bench.

Verify your designs with confidence

The ESA-L series offers $\pm 1.1~\mathrm{dB}$ amplitude accuracy, $\pm 1\%$ span accuracy, $\pm 2~\mathrm{kHz}$ frequency accuracy, and a continuously phase-locked synthesizer for stability and repeatability.

Transfer measurement results directly to your computer with the help of the Agilent EEsof Advanced Design System instrument link/driver or IntuiLink PC software .

Sophisticated performance at a budget price eliminates the need to share analyzers.

Education


Save money and stay competitive

For education, provide your students with fast, accurate spectrum analyzers, at an affordable price.

Fully synthesized digital design provides accurate and repeatable measurements.

Rugged design, such as the input overload protection available on the 1.5 GHz E4411B, guards against damage to the analyzer.

Easy-to-understand interface simplifies operation and aids access to more sophisticated functions.



Provide students with fast and accurate spectrum analysis while conserving your budget.

ESA-L series — a whole product solution

The performance of the ESA-L series spectrum analyzer is only a small part of what you get from Agilent Technologies. Agilent strives to provide complete solutions that go beyond our customers' expectations. Offering the depth and breadth of enhancements, software, services, connectivity, accessibility and support to help our customers reach their measurements objectives. Please contact us for more information.

Pre-sales service

- · Rentals, leasing, and financing
- Application engineering services
- · Application notes
- · Custom product modifications

PC connectivity

- · Floppy disk drive
- · GPIB or RS232 interfaces
- · VXIplug&play drivers
- · IntuiLink PC software
- EEsof Advanced Design System instrument link
- · BenchLink web remote control software
- 8590-series programming code compatibility



Post-sales support

- · Standard three-year global warranty
- · Worldwide call center and
- service center support network · One-year calibration intervals
- · Firmware upgrades
- downloadable from the Web · PC-based calibration software

Product and peripheral interfaces

- · 8590-series/ESA programming conversion guide
- Printer support

Software

- · Programming examples on CD-ROM
- SCPI (Standard Commands for Programmable Instruments)

Training and access to information

- Factory service training
- Web-based support of frequently asked questions
- Manuals on CD-ROM and on the Web
- · User guides available in 9 languages

Specifications

All specifications apply over 0 °C to +55 °C. The analyzer will meet its specifications five minutes after it is turned on, when the analyzer is within one year of calibration cycle, after two hours of storage within the operating temperature range, and Auto Align All is selected. ITALICS = supplemental information, characteristics, typical performance, or nominal values.

Frequency specifications

F		
Freq	luency	range

E4411B 50Ω 9 kHz to 1.5 GHz 1 MHz to 1.5 GHz 75 Ω (Option 1DP) 9 kHz to 3.0 GHz E4403B E4408B 9 kHz to 26.5 GHz Band LO harmonic = N

0 9 kHz to 3.0 GHz 1 2.85 GHz to 6.7 GHz 2 2 6.2 GHz to 13.2 GHz 3 12.8 GHz to 19.2 GHz 4 18.7 GHz to 26.5 GHz

Frequency reference

Aging rate $\pm 2x10^{-6}$ /year, $\pm 1.0x10^{-7}$ /day,

characteristic

Settability±5x10-7 ±5x10-6 Temperature stability

Frequency readout accuracy

(Start, stop, center, marker) ±(frequency readout x frequency reference error 1 + 0.75% of span

+ 15% of RBW + 10 Hz + 1Hz x N²)

Marker frequency counter

±(marker frequency x frequency Accuracy reference error1 + counter resolution) Selectable from 1 Hz to 100 kHz Resolution

Frequency span

Range 0 Hz (zero span), and E4411B 100 Hz to 1.5 GHz E4403B 100 Hz to 3.0 GHz F4408B 100 Hz to 26.5 GHz Resolution 2 Hz x N² ±1% of span Accuracy

Sweep time

Range 4 ms to 4000 sec.

Accuracy +1%

Sweep trigger Free run, single, line, video, offset, delayed trigger, and external

Offset trigger range \pm 327 ms to \pm 323 Ks

Sweep (trace) points

Resolution bandwidth

Range (-3 dB bandwidth) 1 kHz to 3 MHz in 1-3-10 sequence

> and 5 MHz 9 kHz and 120 kHz

(-6 dB bandwidth) Accuracy

1 kHz to 3 MHz RBW ±15% 5 MHz RBW +30%

Selectivity

60 dB/3 dB bandwidth ratio <15:1, characteristic

Video bandwidth range

(-3 dB bandwidth) 30 Hz to 1 MHz in 1-3-10 sequence,

3 MHz, characteristic

Stability

Noise sidebands (1 kHz RBW, 30 Hz VBW and sample detector) E4411B

≥10 kHz offset from CW signal ≤-90 dBc/Hz ≥20 kHz offset from CW signal ≤-100 dBc/Hz ≥30 kHz offset from CW signal \leq -102 dBc/Hz ≥100 kHz offset from CW signal ≤-112 dBc/Hz

E4403B, E4408B

≥10 kHz offset from CW signal \leq -90 dBc/Hz + (20 Log N² for frequencies >6.7 GHz) ≥20 kHz offset from CW signal \leq -98 dBc/Hz + 20 Log N² \leq -100 dBc/Hz + 20 Log N²

≥30 kHz offset from CW signal \leq -112 dBc/Hz + 20 Log N² ≥100 kHz offset from CW signal Residual FM

1 kHz RBW, 1 kHz VBW System-related sidebands

≥30 kHz offset from \leq -65 dBc + (20 Log N² for frequencies >6.7 GHz)

CW signal

Amplitude specifications

Absolute amplitude accuracy

Overall amplitude accuracy3 ±(0.6 dB +absolute frequency response)

20 °C to 30 °C

At reference settings6 ±0.4 dB

Measurement range Displayed average noise level

to maximum safe input level

≤150 Hz peak-to-peak x N2 in 100 ms

Input attenuator range

E4411B 0 to 60 dB, in 5 dB steps E4403B, E4408B 0 to 65 dB, in 5 dB steps

Maximum safe input level Average continuous power

E4411B (≥15 dB attenuation) +30 dBm (1 W)

E4403B, E4408B

(≥30 dB attenuation) +30 dBm (1 W)

Peak pulse power

E4411B (≥15 dB attenuation) +30 dBm (1 W)

E4403B, E4408B

+50 dBm (100 W) (≥30 dB attenuation)

1-dB gain compression (total power at input mixer)4,5

E4411B 0 dBm E4403B 0 dBm

E4408B

50 MHz to 6.7 GHz 0 dBm 6.7 GHz to 13.2 GHz —3 dBm 13.2 GHz to 26.5 GHz –5 dBm

Displayed average noise level

(Input terminated, 0 dB attenuation, sample detector, reference level =

-70 dBm, 1 kHz RBW, 30 Hz VBW)

E4411B

400 kHz to 10 MHz ≤–115 dBm 10 MHz to 500 MHz ≤-119 dBm 500 MHz to 1.0 GHz ≤–117 dBm 1.0 GHz to 1.5 GHz ≤–113 dBm

E4411B (Option 1DP)

1 MHz to 500 MHz ≤-65 dBmV 500 MHz to 1.0 GHz <-60 dBmV ≤-53 dBmV 1.0 GHz to 1.5 GHz

N = Harmonic mixing mode. N = 1 for E4411B and E4403B.

Mixer Power Level (dBm) = Input Power (dBm) - Input Attenuator. (dB).

^{1.} Frequency reference error = (aging rate x period of time since adjustment + settability + temperature stability).

For reference level 0 to −50 dBm: input attenuation, 10 dB; 50 MHz; RBW, 3 kHz, VBW, 3 kHz; log range 0 to 50 dB; sweep time coupled, signal input, 0 to −50 dBm; span, ≤−60 kHz.

For RBW \leq 30 kHz, maximum input signal amplitude must be \leq reference level + 10 dB.

Settings are: reference level -25 dBm for E4411B, -20 dBm for E4403B and E4408B; input attenuation 10 dB; center frequency 50 MHz; resolution bandwidth 3 kHz; video bandwidth 3 kHz; span 2 kHz; sweep time coupled; signal at reference level.

Specifications, continued

E4403B	
10 MHz to 1.0 GHz	≤–117 dBm
1.0 GHz to 2.0 GHz	≤–116 dBm
2.0 GHz to 3.0 GHz	≤–114 dBm
E4408B	
10 MHz to 1.0 GHz	≤–116 dBm
1.0 GHz to 2.0 GHz	≤–115 dBm
2.0 GHz to 6.0 GHz	≤–112 dBm
6.0 GHz to 12.0 GHz	≤–110 dBm
12.0 GHz to 22.0 GHz	≤–107 dBm
22.0 GHz to 26.5 GHz	≤–101 dBm

Spurious responses

Second harmonic distortion

E4411B

2 MHz to 750 MHz <-75 dBc for -40 dBm signal at

input mixer1

E4403B, E4408B

10 MHz to 500 MHz <-60 dBc for -30 dBm signal at

input mixer1

500 MHz to 1.5 GHz <-70 dBc for -30 dBm signal at

input mixer1

1.5 GHz to 2.0 GHz <-80 dBc for -10 dBm signal at

input mixer1

2.0 GHz to 13.25 GHz <-95 dBc for -10 dBm signal at

input mixer1

Maximum achievable second order dynamic range

E4411B (at 1 GHz) 76 dB (+35 dBm S.H.I.) E4403B (at 1 GHz) 79 dB (+40 dBm S.H.I.) E4408B (at 1 GHz) 78 dB (+40 dBm S.H.I.)

Third order intermodulation distortion

E4411B

10 MHz to 1.5 GHz <-75 dBc for two -30 dBm signals at input mixer¹, >50 kHz separation

E4403B, E4408B

100 MHz to 6.7 GHz <-75 dBc for two -30 dBm signals

at input mixer¹, >50 kHz separation <-70 dBc for two -30 dBm signals at input mixer¹, >50 kHz separation

Maximum achievable third order dynamic range

83 dB (+7.5 dBm T.O.I.) E4411B (at 1.0 GHz) E4403B (at 1.0 GHz) 83 dB (+7.5 dBm T.O.I.) E4408B (at 1.0 GHz) 82 dB (+7.5 dBm T.O.I.)

Other input-related spurious

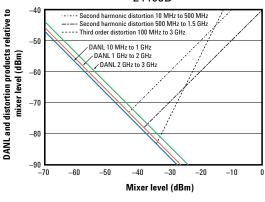
6.7 GHz to 26.5 GHz

E4411B <-65 dBc, 30 kHz \leq offset \leq 1.2 GHz,

for -20 dBm signal at input mixer1 E4403B, E4408B <-65 dBc, >30 kHz offset, for -20 dBm

signal at input mixer1





Residual responses

Input terminated and 0 dB attenuation <-90 dBm

Display range

0 to -85 dB from reference level is Log scale calibrated; 0.1, 0.2, 0.5 dB/division and

1 to 20 dB/division in 1 dB steps;

ten divisions displayed.

Linear scale 10 divisions

dBm, dBmV, dBµV, V, W, and Hz Scale units

Marker readout resolution

Log scale 0.04 dB

Linear scale 0.01% of reference level

Reference level

Range -149.9 dBm to maximum mixer level + attenuator setting

Resolution

Log scale ±0.1 dB

±0.12% of reference level Linear scale

Accuracy (at a fixed frequency, a fixed attenuation, and referenced

to -35 dBm)

Reference level - input attenuator setting -10 dBm to > -60 dBm-60 dBm to > -85 dBm±0.5 dB -85 dBm to > -90 dBm±0.7 dB

Frequency response (10 dB attenuation, 20 °C to 30 °C)

	Absolute ²	Kelative
9 kHz to 3.0 GHz	±0.5 dB	±0.5 dB
3.0 GHz to 6.7 GHz	±1.5 dB	±1.3 dB
6.7 GHz to 26.5 GHz	±2.0 dB	±1.8 dB

Resolution bandwidth switching uncertainty

(Referenced to 1 kHz RBW, at reference level) 3 kHz to 3 MHz RBW 5 MHz RBW +0.6 dB

Linear to log switching ±0.15 dB at reference level

Display scale fidelity

Log maximum cumulative

0 to -85 dB from $\pm (0.3 \text{ dB} + 0.01 \text{ x dB from})$

reference level reference level)

Log incremental accuracy

0 to -80 dB from ±0.4 dB/4 dB

reference level

Linear accuracy ±2% of reference level

General specifications

Measurement speed

(characteristic)	E4411B	E4403B	E4408B
Local measurement and display update rate ⁴	≥ <i>35/sec</i>	≥ <i>30/sec</i>	≥28/sec
Remote measurement and GPIB transfer rate ⁵	≥ <i>30/sec</i>	≥ <i>30/sec</i>	≥30/sec
RF center frequency ⁶ tuning time	≤ <i>90ms</i>	≤ <i>90ms</i>	≤90ms
Temperature range			

Operating 0 °C to +55 °C -40 °C to +75 °C Storage 10 °C to 40 °C Disk drive

EMI compatibility Conducted and radiated emission is in

compliance with CISPR Pub. 11/1990 Group 1 Class A

- Mixer power level (dBm) = Input power (dBm) Input attenuator (dB)
- Referenced to amplitude at 50 MHz
- Referenced to midpoint between highest and lowest frequency response deviations
- Autoalign Off, fixed center frequency, factory preset, RBW =1 MHz, stop frequency ≤3 GHz, span >10 MHz and ≤600 MHz (E4411B: span >102 MHz and ≤400 MHz)
- Display Off, factory preset, fixed center frequency, single sweep, autoalign off, RBW = 1 MHz, stop frequency ≤3 GHz, span = 20 MHz, GPIB interface
- Includes CF tuning + measurement + GPIB transfer time, stop frequency \leq 3 GHz, factory preset, autoalign off, RBW = 1 MHz, span = 20 MHz, CF tune step size = 50 MHz

Specifications, continued

Audible noise (ISO 7779)

Sound pressure at 25 °C <40 dBa, (<5.3 Bels power)

Power requirements

90 to 132 Vrms, 195 to 250 Vrms ac Voltage 47 to 440 Hz. 47 to 66 Hz Frequency

Power consumption, on <300 W Power consumption, standby <5 W dc Voltage 12 to 20 Vdc Power consumption <200 W

Weight (without options)

13.2 kg (29.1 lb), characteristic E4411B F4403B 15.5 kg (34.2 lb), characteristic E4408B 17.1 kg (37.7 lb), characteristic

Dimensions

Height 222 mm (8.75 in)

Width 373 mm (14.7 in) without handle 408 mm (16.1 in) with handle 409 mm (16.1 in) without handle Depth 516 mm (20.3 in) with handle

Data storage

Internal 200 traces or states, nominal

Inputs/outputs

Amplitude reference¹

Internal E4411B -25 dBm, nominal E4411B. Option 1DP +28.75 dBmV. nominal External, BNC (f)

E4403B, E4408B

Front panel connectors

Option 1DP (E4411B) Option BAB (E4408B)

RF Out

Option 1DN Option 1DQ (E4411B)

Probe power, voltage/current Speaker

Headphone External keyboard Type N (f), 50 Ω nominal BNC (f), 75 Ω nominal

Type N (f), 50 Ω nominal

BNC (f), 75 Ω nominal

-20 dBm, nominal

APC 3.5 (m)

+15 Vdc, -12.6 Vdc at 150 mA maximum Front-panel knob controls volume 3.5 mm (1/8 in) miniature audio iack 6-pin mini-din

Rear panel connectors 10 MHz ref output BNC (f), 50 Ω , >0 dBm, characteristic BNC (f), 50Ω , -15 to +10 dBm,

10 MHz ref input characteristic External trigger input BNC (f), (5V TTL)

VGA compatible, 15-pin mini D-SUB. VGA output

640 x 480 resolution

IF sweep and video ports (Option A4J)

BNC (f), 21.4 MHz, nominal -10 to Aux IF output -70 dBm (uncorrected), characteristic

Aux video out BNC (f), 0 to 1 V (uncorrected),

characteristic

Hi swp in BNC (f), (5 V TTL) BNC (f), (5 V TTL) Hi swp out

Swp out BNC (f), 0 to +10 V ramp, characteristic

GPIB interface

IEEE-488 bus connector Option A4H

Serial interface

Option 1AX 9-pin D-SUB (m), RS-232

Parallel printer interface

25-pin D-SUB (f), printer port only Option A4H or 1AX

Tracking generator (Option 1DN and Option 1DQ)

Output frequency range

E4411B 50 Ω (Opt. 1DN) 9 kHz to 1.5 GHz E4411B 75 Ω (Opt. 1DQ) 1 MHz to 1.5 GHz E4403B, E4408B (Opt. 1DN) 9 kHz to 3.0 GHz

Output power level²

Range

E4411B 50 Ω 0 to -70 dBm (20 °C to 30 °C) E4411B 75 Ω +42.75 to -27.25 dBmV

E4403B, E4408B 50 Ω -2 to -66 dBm

Vermier

F4411B

Range

Output attenuator range 0 to 60 dB, 10 dB steps

E4403B, E4408B

Range

0 to 56 dB, 8 dB steps Output attenuator range

Output power sweep²

Range

E4411B 50 Ω -15 dBm to 0 dBm -

(source attenuator setting) +27.76 dBmV to +42.76 dBmV -

(source attenuator setting)

E4403B, E4408B 50 Ω -10 dBm to -1 dBm -(source attenuator setting)

Output flatness

E4411B 75 Ω

E4411B 50 Ω (referenced to 50 MHz, 0 dB attenuation)

10 MHz to 1.5 GHz ±1.5 dB

E4411B 75 Ω (referenced to 50 MHz, 0 dB attenuation)

10 MHz to 1.5 GHz +2 dB

E4403B, E4408B 50 Ω (referenced to 50 MHz, –20 dB signal level)

10 MHz to 3.0 GHz ±2 dB

Spurious output

Harmonic spurs

E4411B, 50 Ω (0 dBm output), 75 Ω (+42.8 dBmV output)

<-25 dBc 20 MHz to 1.5 GHz E4403B, E4408B 50 Ω (–1 dBm output) 9 MHz to 3 GHz <-25 dBc

Dynamic range Maximum output power level-

displayed average noise level

Output tracking

E4411B

Drift No error

Swept tracking error No error for coupled sweep times

E4403B, E4408B

1.5 kHz/5 minutes, characteristic Drift Swept tracking error Usable in 1 kHz RBW after 5 minutes of warm up

Output VSWR E4411B <2.5:1. characteristic

E4403B. E4408B


0 dB attenuation <2.0:1. characteristic >8 dB attenuation <1.5:1. characteristic

^{1.} Amplitude reference actual power might differ from the nominal value. Actual calibration power is stored internally.

E4411B: 20 °C to 30 °C.

Ordering information

Пт	E4411D T	OF anastrum analyzan	Accessories				
☐ E4411B RF spectrum analyzer 9 kHz to 1.5 GHz							
☐ E4403B RF spectrum analyzer			☐ C2950A	Parallel printer cable (2	2 meter)		
9 kHz to 3.0 GHz			☐ 10833A	GPIB cable (1 meter)			
☐ E4408B microwave spectrum analyzer		☐ 24542U	RS-232 cable (3 meter,				
9 kHz to 26.5 GHz			F to 9 pin F) (for serial				
		PC connection to analyzer) RS-232 cable (3 meter, 25 pin M					
Upt	Options		2 210120	to 9 pin F) (for serial 25 pin PC			
	A4H	GPIB and parallel (Centronics) interfaces		or printer connection t			
		(not compatible with Option 1AX)	☐ 24542M	RS-232 cable (3 meter,			
	1AX	RS-232 and parallel (Centronics) interfaces		to 9 pin F) (for serial 2			
	A 4 T	(not compatible with Option A4H)	D	connection to analyzer			
_	A4J BAB	IF, sweep, and video ports	□ 87405A	Preamplifier (10 MHz t			
	IDN	APC 3.5 mm input connector (E4408B only) 50 Ohm tracking generator		24 dB gain) (fastened t powered from analyzer			
	IDN	(9 kHz to 1.5 GHz for E4411B)	□ 85905A	75 Ohm preamplifier (4			
		(9 kHz to 3.0 GHz for E4403B and E4408B)	□ 00000A	1 GHz, 20 dB gain) (por			
	1DP	75 Ohm input impedance		from analyzer)	., 0100		
		(1 MHz to 1.5 GHz) E4411B only	□ 41800A	Active probe (5 Hz to 5	00 MHz)		
	1DQ	75 Ohm tracking generator	□ 85024A	High frequency active p	orobe		
		(1 MHz to 1.5 GHz) (requires Option 1DP)		(300 kHz to 3 GHz)			
	1D7	50 to 75 Ohm matching pad	☐ E1779A	Battery pack			
	4 FD	(type n (m) to BNC (f))	☐ E4444A	BenchLink Spectrum A			
	A5D AYT	12 Vdc power cable Soft operating/carrying case (grey)		software (PC image and transfer)	a data		
	AYU	Soft operating/carrying case (grey) Soft operating/carrying case (yellow)	☐ IntuiLink	transier)			
	AXT	Hard transit case	software	http://www.agilent.com/	find/IntuiLink		
	UK9	Front-panel protective cover	□ VXIplug&play	instrument drivers ava	ilable via the		
		Rack-mount kit with handles and slides		World Wide Web at:			
		BenchLink web remote control software		http://www.agilent.com/fi			
	290	8590-series programming code compatibility		(Click on VXI <i>plug&plag</i> instrument drivers.)	y universai		
	0B0	Deletes printed manuals (retains		mistrament arrvers.)			
		CD-ROM manuals)	Literature				
	OBV	Component level service documentation	_				
		Additional user and calibration guides		d Demo, Product Note	5968-3658E		
	OBW	Assembly-level service guide		ysis Basics, AN 150	5952-0292		
	UK6	Commercial calibration certificate with data	☐ ESA-E Series Spectrum Anal	ucar Brochuro	5968-3278E		
<u> </u>		Refurbished spectrum analyzer (as available)	□ ESA-E Series, S		5968-3386E		
	W32 W50/52	Three-year calibration	□ 8560 EC-Series	pecifications	3000 33002		
_ '	W 30/ 32	Additional two-year service and support/ five-year calibration	Spectrum Anal	yzer, Brochure	5968-9571E		
		nve-year canbration	☐ E4444A BenchL				
			Spectrum Anal	<i>yzer</i> , Product Overview	5966-0676E		
				geable Battery Pack,			
			Product Overvie		5966-1851E		
			□ ESA Cable TV S		F000 00 155		
			_	alyzer, Product Overviev			
			☐ Spectrum Analy ☐ ESA/EMC Spect	yzer, Selection Guide	5968-3413E		
			Configuration G	- ,	5968-3412E		
			☐ IntuiLink Softwo		5980-3115EN		
			_	re, Data Sheet Remote Control Software,	5500-5110EN		
			Product Overvie		5988-2610EN		



Agilent Technologies

Test and Measurement Support, Services, and Assistance Agilent Technologies aims to maximize the value you receive, while minimizing your risk and problems. We strive to ensure that you get the test and measurement capabilities you paid for and obtain the support you need. Our extensive support resources and services can help you choose the right Agilent products for your applications and apply them successfully. Every instrument and system we sell has a global warranty. Support is available for at least five years beyond the production life of the product. Two concepts underlay Agilent's overall support policy: "Our Promise" and "Your Advantage."

Our Promise

Our Promise means your Agilent test and measurement equipment will meet its advertised performance and functionality. When you are choosing new equipment, we will help you with product information, including realistic performance specifications and practical recommendations from experienced test engineers. When you use Agilent equipment, we can verify that it works properly, help with product operation, and provide basic measurement assistance for the use of specified capabilities, at no extra cost upon request. Many self-help tools are available.

Your Advantage

Your Advantage means that Agilent offers a wide range of additional expert test and measurement services, which you can purchase according to your unique technical and business needs. Solve problems efficiently and gain a competitive edge by contracting with us for calibration, extra-cost upgrades, out-of-warranty repairs, and on-site education and training, as well as design, system integration, project management, and other professional services. Experienced Agilent engineers and technicians worldwide can help you maximize your productivity, optimize the return on investment of your Agilent instruments and systems, and obtain dependable measurement accuracy for the life of those products.

By internet, phone, or fax, get assistance with all your test and measurement needs.

Online assistance: www.agilent.com/find/assist

Phone or Fax United States: (tel) 1 800 452 4844

,

Canada:

(tel) 1 877 894 4414 (fax) (905) 282 6495

Europe:

(tel) (31 20) 547 2323 (fax) (31 20) 547 2390

Japan:

(tel) (81) 426 56 7832 (fax) (81) 426 56 7840

Latin America:

(tel) (305) 269 7500 (fax) (305) 269 7599

Australia:

(tel) 1 800 629 485 (fax) (61 3) 9210 5947

New Zealand:

(tel) 0 800 738 378 (fax) 64 4 495 8950

Asia Pacific:

(tel) (852) 3197 7777 (fax) (852) 2506 9284

Product specifications and descriptions in this document subject to change without notice.

Copyright © 2001 Agilent Technologies Printed in USA, March 28, 2001 5965-6309E

