FEATURE DOCUMENT

UNIVERSAL EMERGENCY SERVICE NUMBER 911 FEATURE BASIC 911 SERVICE

2-WIRE NO. 1 AND NO. 1A ELECTRONIC SWITCHING SYSTEMS

	CONTENTS P	AGE	CONTENTS PAG	ЭE
	INTRODUCTION	3	9. INSTALLATION/ADDITION/DELETION 2	28
1.	GENERAL INFORMATION	3	10. HARDWARE REQUIREMENTS 3	31
2.	DEFINITION/BACKGROUND	3	11. SOFTWARE REQUIREMENTS	31
	DESCRIPTION	10	12. DATA ASSIGNMENTS AND RECORDS	32
3.	USER OPERATION	10	13. TESTING	33
4.	SYSTEM OPERATION	16	14. OTHER PLANNING TOPICS	33
	CHARACTERISTICS	28	ADMINISTRATION	34
5.	FEATURE ASSIGNMENT	28	15. MEASUREMENTS	34
6.	LIMITATIONS	28	16. CHARGING	34
7.	INTERACTIONS	28	SUPPLEMENTARY INFORMATION	
8.	RESTRICTION CAPABILITY	28		35
	INCORPORATION INTO SYSTEM		17. GLOSSARY	35
		28	18 REFERENCES	35

NOTICE

Not for use or disclosure outside the Bell System except under written agreement

	FIGURES	PAGE		FIGURES	PAGE
1.	Basic 911 Service Arrangement	. 7	8.	TCC Expansion Table Data for B911 Service	
2	911 Emergency Service Boundary				18
_,	Considerations		9.	Line Originated 911 Call Flow Diagram .	20
3.	E911 Network	10	10.	Trunk Originated 911 Call Flow Diagram	:
	F				26
4.	Emergency Service Zones	1 1	11	Flourahous for Adding a DOLL DCAD	
5.	Faceplate Layout of 682AA2 or 2682AA2		11.	Flowchart for Adding a B911 PSAP .	29
	CALL DIRECTOR® Telephone Set	13		TABLES	
6.	Faceplate Layout of 683AA3 or 2683AA3			A. E911 Emergency Service Zone Data .	. 11
	CALL DIRECTOR® Telephone Set	14		• ,	
				B. Lamp Indications	. 15
7.	911 DN Auxiliary Block Data for B911				
	Service	18		C. RC Messages for B911 Service	. 33

INTRODUCTION

1. GENERAL INFORMATION

SCOPE

1.01 This Feature Document describes the basic 911 (B911) feature capabilities available in 2-wire No. 1 and No. 1A Electronic Switching Systems (ESS). This document does not cover the expanded 911 (E911) feature. For a detailed description of the E911 feature, refer to item A(1) in Part 18.

REASON FOR REISSUE

1.02 This document is reissued to provide additional background information and to reflect current terminology for 911 service. This reissue is a general revision in an 18-part format. Since this reissue is a general revision, no revision arrows have been used to denote significant changes.

FEATURE AVAILABILITY

1.03 The B911 feature is available in the base program of all active generic programs for the No. 1 and No. 1A ESS.

2. DEFINITION/BACKGROUND

DEFINITION

- 2.01 The number 911 is the 3-digit telephone number that has been designated for public use throughout the United States to report an emergency and/or request emergency assistance. The number 911 is intended as a nationwide universal telephone number which provides the public with direct access to a public service answering point (PSAP). A PSAP is an agency or facility which is designated and authorized to receive and respond to emergency calls requiring one or more public services such as police, fire, and/or ambulance services. Any one agency or a group of agencies may be designated as a PSAP.
- 2.02 The B911 feature provides the capability for a local office to complete 911 calls to the B911 PSAP associated with a particular rate center and provides for optional B911 PSAP customer services for completing and handling 911 calls.

Service provisions available with the B911 feature include:

- Forced disconnect
- Switchhook status (optional)
- Called party hold (optional)
- Emergency ringback (optional)
- 2.03 Forced disconnect is an inherent capability with B911 service and is provided to prevent a calling party, who remains off-hook, from indefinitely holding the connection to the PSAP. Forced disconnect allows a PSAP attendant to release a 911 call connection even though the calling party has not hung up, thereby preventing a tie up or jamming of dedicated 911 lines to the PSAP.
- 2.04 Switchhook status is an optional service which provides lamp indications of the originating station on-hook/off-hook condition. This optional service allows a PSAP attendant to visually determine the switchhook status of the originating station.
- 2.05 Called party hold is an optional service which enables a PSAP attendant to retain control of (hold) the 911 call connection regardless of the switchhook status (on-hook or off-hook) of the calling station.
- 2.06 Emergency ringback is an optional service which provides a PSAP attendant the capability to ring back a station that is being forced held, regardless of the switchhook status of the calling station.

BACKGROUND

2.07 Since 911 service was initially introduced, demand for the basic 911 service and special (custom) features to improve 911 service capabilities in various localities has increased significantly. For example, the E911 feature provides certain custom features and expanded 911 service capabilities not available with basic 911 service. The intent of the background information contained herein is to provide general information concerning 911 service per se and to generally describe, for comparison only, the capabilities of and differences between B911 service and E911 service. This document does not provide detailed information for E911

service. For detailed E911 service information, refer to Item A(1) in Part 18. Items B(1) through B(13) in Part 18 provide planning, engineering, and marketing information for 911 service.

- 2.08 Close coordination among agencies providing various emergency services is a valuable capability provided by 911 emergency service. Other advantages to the public include one universal 3-digit number that is easy to remember and that can be called for any of the various emergency services provided within a given 911 service area. Confusion is avoided and time is saved since a caller does not have to remember or look up one or more 7-digit directory numbers to report an emergency situation or request emergency services.
- 2.09 A 911 service area is established on a municipal basis. PSAPs within the 911 service area are designated by the municipality. As used herein, a municipality may be a city, town, community, county, or a combination of these or other various political entities. The scope of services to be provided and agencies associated with a PSAP is entirely up to the municipality. For example, a municipality may desire one or more of the following agencies/services to be associated with a 911 service arrangement:
 - Ambulance
 - Civil Defense
 - Drug Abuse
 - Emergency Medical Services
 - Fire Department
 - Forestry
 - Highway Patrol
 - Hospital
 - Poison Control
 - Police
 - Public Works
 - Sheriff
 - State Police

- Suicide Prevention
- Weather Warning.

Any agency or combination of agencies may be designated as a PSAP.

- 2.10 One or more attendants are located at a PSAP to receive and handle emergency calls in accordance with municipal requirements. PSAP attendants may be personnel from one or more of the various agencies, such as the police or fire department, or any other agency designated to receive 911 emergency calls. Depending on municipal requirements and procedures, a PSAP attendant may need to serve 911 emergency calls by:
 - Serving as a dispatcher for one or more agencies
 - Transferring the call to the proper agency
 - Collecting and relaying emergency information to the proper agency.
- 2.11 One or more PSAPs may be required for any given municipality or metropolitan area. For example, a small community having only one police and one fire department to serve the entire community may require only one PSAP. However, a larger municipality having several police and/or fire districts may desire to have a PSAP associated with each district since the public within a particular district is generally served by the agencies within (or associated with) that district.
- 2.12 Assuming a municipality desiring 911 service is served by one or more No. 1/No. 1A ESS offices capable of providing either the B911 or E911 services, the choice of 911 service and service options will be made by the telephone company and the municipality and will be based on an analysis of customer needs at each location and on the availability of facilities in each area. Some of the basic considerations for 911 service include the following:
 - Type of 911 services and options desired or required
 - Population and area (including growth potential) of the municipality

- The number of districts (or zones) within the 911 service area which are served by the same agencies or set of agencies
- Telephone office wire center boundaries compared to the districts (zones) or other political subdivisions within the 911 service area.

A. Basic 911 Feature Capabilities

- With B911 service, a No. 1 or No. 1A ESS office can route 911 calls to one PSAP per public rate center. Typically, an office serves one public rate center; therefore, such an office can serve and route 911 calls to only one PSAP. For discussion purposes, the office that provides B911 service to a PSAP is referred to as the B911 office. The B911 office can complete both local customer originated and incoming 911 calls to the same PSAP. All 911 calls originated from stations assigned the same rate center within an office are routed to the same PSAP regardless of incongruities between telephone wire center boundaries and municipal agency districts or other political subdivisions within the B911 service area. All incoming 911 calls via the message network from other offices are routed to the same PSAP.
- 2.14 Generally, when a municipality requires more than one PSAP, each PSAP is served by a separate office providing B911 service since a B911 office cannot selectively route 911 calls to different PSAPs. However, a PSAP may be served by dedicated 911 lines from one or more offices providing B911 service. A B911 office can complete incoming 911 calls from other offices to the PSAP served, thus functioning as a tandem office for 911 calls. The optional switchhook status, called party hold, and emergency ringback services cannot be provided by the B911 office for incoming 911 calls from other offices or for 911 calls originating via trunks such as customer tie trunks.
- 2.15 Forced disconnect allows a PSAP attendant to terminate a 911 call at any time regardless of the action of the calling party. After a PSAP attendant releases from a 911 call, the 911 line to the PSAP is automatically released and made available for other 911 calls by the B911 office.
- **2.16** Optional switchhook status automatically provides a visual indication of the originating station switchhook status. Switchhook status is

- not provided for 911 calls originating via trunks at the B911 office. This option can be provided to indicate the status of customer lines (served by the B911 office) completing 911 calls.
- 2.17 Optional called party hold allows the PSAP attendant to hold the connection established for a 911 call originated from a local customer line, regardless of the calling party actions. Called party hold allows emergency ringback to be applied to the held line or the call to be traced to determine the calling party location. The connection is held until released by the PSAP attendant. Called party hold cannot be provided by the B911 office for 911 calls originated via trunks.
- 2.18 Optional emergency ringback allows the PSAP attendant to ring back a line that is being forced held, regardless of the station switchhook status. Emergency ringback cannot be provided by the B911 office for 911 calls originated via trunks.

B. Expanded 911 Feature Capabilities

- 2.19 The E911 feature provides expanded 911 service capabilities and optional PSAP customer services for completing and handling 911 calls. With the E911 feature, a No. 1 or No. 1A serves as an E911 tandem office for all 911 calls from other local offices in the E911 service area and as a local office for 911 calls originated by customers served directly by the E911 tandem office. The E911 tandem office may serve one or more PSAPs in the E911 service area. Thus, the E911 feature provides the capability for one office, the E911 tandem office, to serve several PSAPs existing within the E911 service area regardless of rate center assignments and/or telephone office boundary and municipality boundary incongruities.
- 2.20 The main characteristic of E911 service is the capability of the E911 tandem office to selectively route a 911 call originated from any station in the E911 service area to the correct primary PSAP that is designated to serve the originating station location. The following services are available with the E911 feature.
 - **Selective routing** provides the optional capability to selectively route a 911 call to the correct PSAP designated to serve the originating station.

- **Default routing** provides the capability to automatically route a 911 call to a predesignated (default) PSAP either when selective routing is not provided or when selective routing is provided but a particular 911 call cannot be selectively routed for any reason.
- Alternate routing is an optional service for each E911 PSAP and provides alternate routing to a predesignated directory number for 911 calls encountering a traffic busy E911 PSAP.
- Central office transfer is an optional service for each E911 PSAP and provides central office transfer service to another destination upon attendant request for an established 911 call.
- Automatic number identification (ANI) is an optional service for each E911 PSAP which allows (for 911 calls only) the ANI telephone number of the calling station to be displayed at the answering PSAP attendant position.
- Night service is an optional service for each E911 PSAP. When night service is in effect for a PSAP, all 911 calls to that PSAP are automatically routed to a predesignated directory number assigned for that PSAP.
- Forced disconnect is an inherent capability with E911 service which allows a PSAP attendant to terminate a 911 call at any time regardless of the action of the calling party.

Note: The optional switchhook status, called party hold, and emergency ringback services available with B911 service are not available with E911 service. The optional E911 ANI display service generally satisfies the need for these types of services.

C. Basic 911 Service Arrangements

2.21 Consider a municipality that desires 911 service for public service agencies which include the police department, fire department, and ambulance service. Assume that since the greatest number of emergency calls (based on previous experience) are police calls, police department

personnel will serve as the PSAP attendants. A municipality in which the same three agencies serve the entire municipality (911 service area) may require only one PSAP. For example, if a central dispatch system is used at a PSAP facility for all emergency services provided, then only one PSAP may be required. If only one PSAP is required, selective routing and central office transfer services are not necessary. Therefore, unless ANI display is required, B911 service appears to be adequate for the hypothetical municipality being considered.

Figure 1 illustrates a simplified example of 2.22 a B911 arrangement having one PSAP and using both dedicated (direct) and tandem trunking for 911 calls. A particular office can only use either a tandem trunking or direct trunking arrangement for 911 calls. For this example, the entire 911 service area was assumed to be served by the same set of agencies without any further district or political subdivisions. Switchhook status, called party hold, and emergency ringback services can only be provided for 911 calls originated from customer lines which are served by the B911 office. Calling line status, called party hold, and emergency ringback cannot be provided for incoming 911 calls routed from other offices via the message network to the B911 office for completion to the PSAP. Also, these services cannot be provided for add-on calls, calls from data link attendants, or customer tie trunk calls. However, a PSAP may be served by more than one office providing B911 service; therefore, if calling line status, called party hold, and emergency ringback capabilities are required for 911 calls originating from other offices. dedicated 911 lines direct to the PSAP from the other offices may be provided.

Now, consider a similar municipality except there are two separate districts within the municipality. Refer to Fig. 2. Each district (J and K) is independently served by the police and fire agencies within that district. The municipality desires a separate PSAP for each district. Assuming selective routing is either not required or not desired, B911 service can be provided by serving each PSAP (Y and Z) from separate B911 central offices (A and B). Wire center boundaries for offices "A" and "C" do not coincide with the municipal district "J" boundary. Some stations served by offices "A" and "C" are located in district "K". Since selective routing is not provided with B911, all 911 calls originating in offices "A" and "C" are completed to PSAP "Y". Therefore

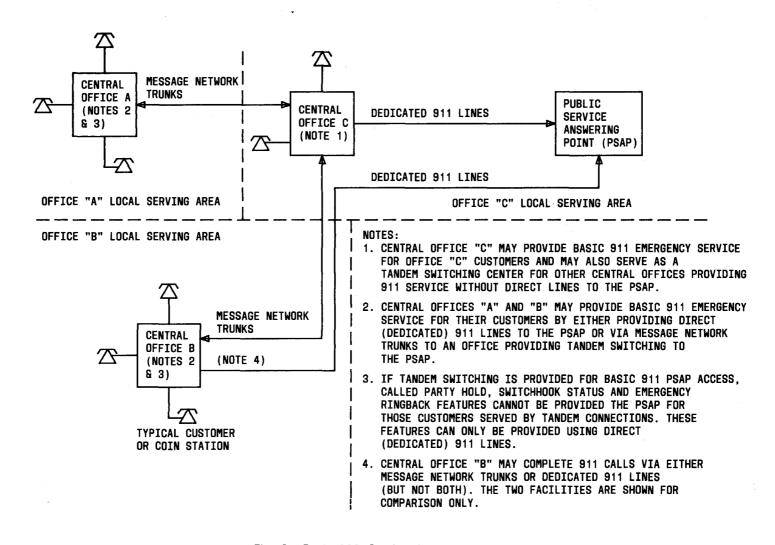


Fig. 1—Basic 911 Service Arrangement

911 calls originated from stations served by offices "A" and "C" but located in district "K" are routed to the incorrect PSAP. In this type of situation, a method of handling 911 calls to the incorrect PSAP should be recommended to the municipality. Consider station "X" in district "K". A 911 call from station "X" is routed to PSAP "Y". Depending on municipal requirements, facilities, and procedures, PSAP "Y" attendants could handle the call directly if the station "X" customer location is to be served by the agencies (police, fire, etc.) from district "J". Otherwise, such calls may require customer provided transfer service (if available) or the emergency information may be relayed by an attendant at PSAP "Y" to an attendant at PSAP "Z" or handled in some other prescribed manner. For example, if the PSAPs are interconnected via private 2-way tie lines, the 911 call may be transferred via the private tie lines from one PSAP to another PSAP. Otherwise, the answering PSAP attendant could relay the information via either private tie lines or regular dial lines (if provided) or else the calling party may have to disconnect and direct dial the correct agency via the regular message network. This example does not mean that a municipality with two or more public service districts would necessarily have more than one PSAP. The necessary 911 services and options are determined jointly by the telephone company and the municipality.

D. Expanded 911 Service Arrangements

- Several factors contribute to a more efficient 911 service arrangement by providing E911 service, rather than B911 service, for some 911 service areas. An area having several agencies and requiring several PSAPs in the 911 service area may need E911 service for selective routing due to telephone wire center and political (district) boundary mismatches or for central office transfer service due to PSAP agency associations, or for any of the other services available only with the E911 feature. The population and area, the number of separate districts and agencies, and the hierarchical arrangement of PSAPs within a 911 service area are significant factors in the type of 911 service required.
- 2.25 To serve an E911 service area correctly, all telephone wire centers that are wholly or partially within the E911 service area must be part of the E911 arrangement. Thus the collection of telephone wire centers may serve areas outside the E911 service area. For this discussion, it is

not important what type of 911 service, if any, is provided for those areas outside the E911 service area. Those areas could be non-911 or B911 service areas.

- When E911 service is provided, a No. 1 or 2.26 No. 1A ESS is used as the E911 tandem office for the E911 network (Fig. 3) to route all 911 calls to the correct (primary) PSAP designated to serve the calling station. It should be understood that the E911 tandem office (which must be a No. 1 or No. 1A ESS) serves as a tandem office for all 911 calls. The office can also serve as a regular class 5 local office. The E911 tandem office serves all PSAPs in the E911 service area. The E911 tandem office routes 911 calls from other offices and from customers served by the E911 tandem office to the primary PSAPs designated by the municipality to serve the customer stations.
- 2.27 The E911 feature was developed primarily to provide routing to the correct PSAP for all 911 calls. Selective routing allows a 911 call originated from a station located in a particular district, zone, town, etc., to be routed to the primary PSAP designated to serve the customer stations in that particular district regardless of wire center boundaries. Thus, selective routing eliminates the problem of wire center boundaries not coinciding with district or other political boundaries.
- To illustrate the advantage of the E911 selective routing capability, assume a 911 service area consists of two towns (town "A" and town "B"). Refer to Fig. 4. The 911 service area is divided by each type of agency into one or more serving areas. Thus in Fig. 4, the 911 service area consisting of towns "A" and "B", is subdivided according to police and fire department service districts. In this example, police department "A" has jurisdiction in town "A" and police department "B" has jurisdiction in town "B". For illustrative purposes, three fire departments, "X", "Y", and "Z", serve their respective areas in the 911 service area. Typically, police and fire departments have coincident boundaries, but in some areas they do not. After all of the boundaries of the selective agencies are drawn, the 911 service area consists of a collection of cells. These cells are termed emergency service zones (ESZ).
- 2.29 An ESZ is a geographical area in which all residents are served by the same set of selective agencies. For example, in Fig. 4, all

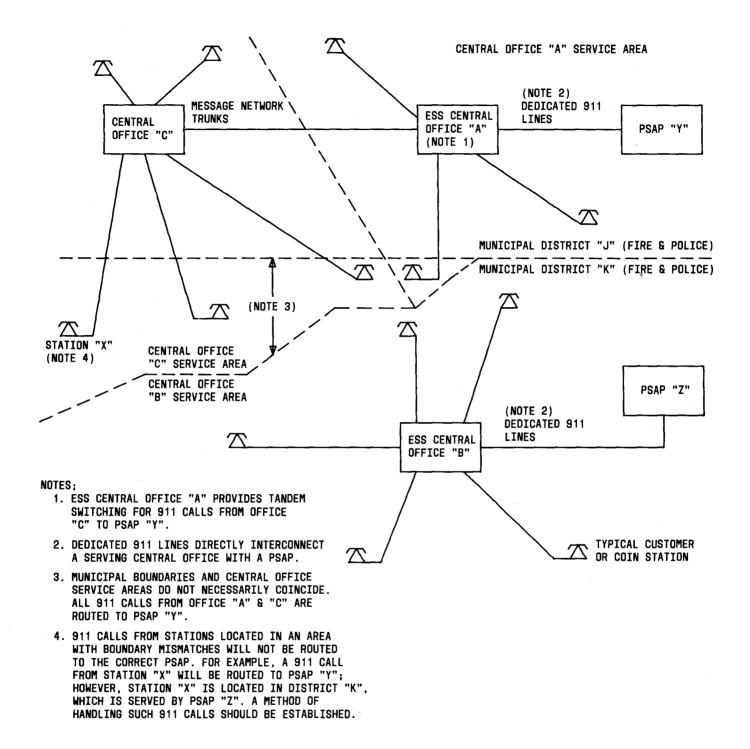


Fig. 2—911 Emergency Service Boundary Considerations

residents in ESZ 2 are served by police department "A" and fire department "Y". Each ESZ is assigned a distinct number called the emergency service number (ESN). Thus an ESN is associated with a particular set of selective agencies which serve a

specific geographical area. Each set of selective agencies has a primary PSAP (which is assigned the primary ESN) and possibly one or more secondary PSAPs (which are assigned secondary ESNs). All telephone numbers (TNs) assigned for

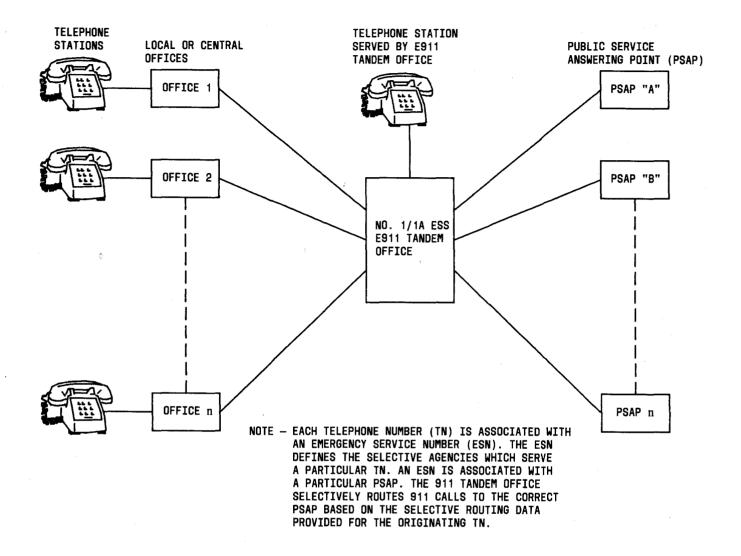


Fig. 3-E911 Network

stations located within an ESZ are associated with the primary ESN assigned for that ESZ. ESN data provides all pertinent information about the selective agencies serving an ESZ. Therefore, each TN is associated with a primary PSAP (and possibly one or more secondary PSAPs) based on the TN-ESN assignment. Table A lists and indicates these example associations. Selective routing allows completion of 911 calls to the correct PSAP regardless of telephone wire center and political boundary mismatches. For a detailed description of the E911 feature and optional services, refer to item A(1) in Part 18.

DESCRIPTION

3. USER OPERATION

CUSTOMER

3.01 Any individual, coin, business customer station, or any other facility (that can access the DDD network), which is served by an office located in the B911 service area, can be used to originate a 911 call to a PSAP without charge to the calling station. A 911 call may be originated from an individual (nonbusiness) or coin station by

going off-hook and dialing the digits 911 after receiving dial tone. A 911 call may be originated without coin deposit from a dial tone first coin station. If coin deposit is required before receiving dial tone, coin return is made after the digits 911 are dialed. Business customer station users must dial the network access digit prior to dialing 911 (i.e. 9 + 911) to obtain access to the message network unless the customer is provided "assume dial 9" service. With "assume dial 9" service, the network access code does not have to be dialed.

3.02 A municipality providing B911 service may be generally referred to as a B911 customer. Dedicated 911 lines are required from a B911 office to the B911 PSAP. The dedicated 911 lines are used as one-way (terminating) lines for 911 calls only and cannot be used to originate calls from a PSAP. Regular customer service can be provided via other (non-911) lines or trunks for a PSAP

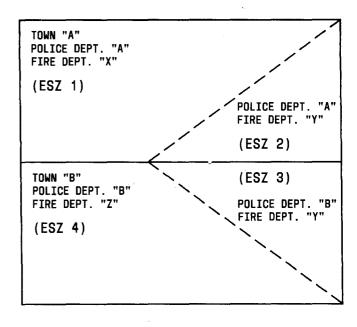


Fig. 4—Emergency Service Zones

TABLE A
E911 EMERGENCY SERVICE ZONE DATA

E911 SERVICE AREA	EMERGENCY SERVICE ZONE (ESZ)	PUBLIC SERVICE AGENCIES	PRIMARY PSAP	SECONDARY PSAPs	EMERGENCY SERVICE NUMBER (ESN)
TOWN "A"	ESZ 1	POLICE "A" FIRE "X"	POLICE "A"	FIRE "X"	ESN 1
	ESZ 2	POLICE "A" FIRE "Y"		FIRE "Y"	ESN 2
TOWN "B"	ESZ 3	POLICE "B" FIRE "Y"	POLICE "B"	FIRE "Y"	ESN 3
	ESZ 4	POLICE "B" FIRE "Z"		FIRE "Z"	ESN 4

facility to have standard message network originating and terminating service.

3.03 A B911 PSAP facility requires one or more attendant terminals, which may be a standard type telephone set(s), CALL DIRECTOR® telephone set(s), attendant console(s), or equivalent equipment. If the optional called party hold, switchhook status, and/or emergency ringback services are required, the 8A Key Telephone System or equivalent must be available or provided on the B911 PSAP customer

premises. Other types of customer premises equipment used for a B911 PSAP must be locally engineered by the telephone company. The 8A Key Telephone System is the standard customer premises equipment design for a B911 PSAP.

A. 8A Key Telephone System

3.04 The 8A Key Telephone System (J53053A) is designed to operate with a maximum of twenty incoming 911 lines, eight 2-way dial and/or

private lines, and eight attendant terminals. A wall-mounted unit designated J53053A, L1 contains two carriers that provide for plug-in type key telephone units, circuit packs, and miscellaneous equipment. One J53053A, L1 unit will accommodate up to five 911 lines, four 2-way lines, and two attendant positions. An 8A Key Telephone System may be equipped with up to four J53053A equipment units.

3.05 The 911 lines are dedicated one-way incoming-only lines to the B911 PSAP from the B911 office. Calls cannot be originated from the PSAP using the 911 lines. Two-way dial lines may be provided between the B911 PSAP 8A Key Telephone System and the B911 office for regular (non-911) originating and terminating telephone service. Also, private lines may be equipped between the 8A Key Telephone System and another private facility. The 8A Key Telephone System may be equipped with transfer circuits to provide for attendant transfer connections at the B911 PSAP.

3.06 CALL DIRECTOR telephone sets are used with the 8A Key Telephone System for the B911 PSAP attendant positions. For a general description of the 8A Key Telephone System, refer to item A(2) in Part 18.

B. CALL DIRECTOR Telephone Sets

3.07 There are four types of CALL DIRECTOR telephone sets for use with the 8A Kev Telephone System. The 682AA or 2682AA CALL DIRECTOR telephone set may be used at each PSAP attendant position when the combined total of incoming 911 lines and 2-way lines does not exceed 15 per 8A Key Telephone System. Refer to Fig. 5 for a typical faceplate layout of a 682AA or 2682AA CALL DIRECTOR telephone set. The 683AA or 2683AA CALL DIRECTOR telephone set (Fig. 6) may be used when the combination of incoming 911 lines and 2-way lines is from a minimum of 16 lines to a maximum of 27 lines per 8A Key Telephone System. Each equipped attendant position has full access to all equipped lines. For detailed information concerning CALL DIRECTOR telephone sets used with the 8A Key Telephone System, refer to items A(3) through A(5) in Part 18.

Controls

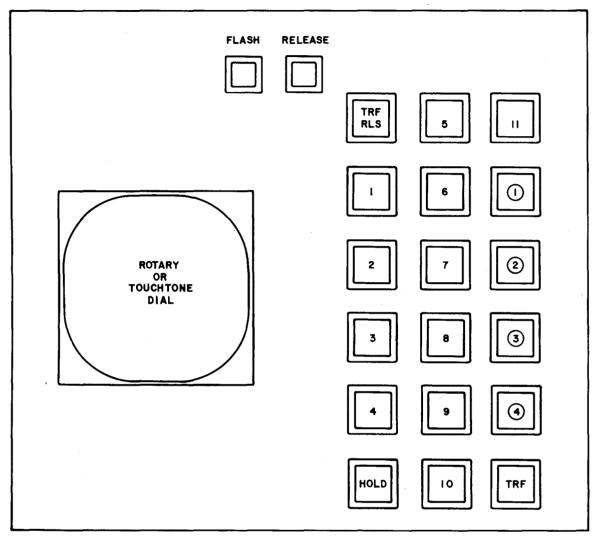
- 3.08 Each type of CALL DIRECTOR telephone set contains a number of assigned line pickup buttons to answer incoming calls on 911 lines and to answer or originate calls on 2-way lines. Line pickup buttons are designated by numerals in Fig. 5 and 6. The five other control buttons shown are call control buttons described as follows:
 - *HOLD*—The *HOLD* button is used to place a nontransferred 911 line or 2-way dial line on hold.

Note: Two-way private lines cannot be placed on hold at any time. The 911 lines and 2-way dial lines cannot be placed on hold after they have been transferred.

- **FLASH**—The **FLASH** button is used to initiate (request) the optional emergency ringback service.
- **RELEASE**—The **RELEASE** button is used to release an incoming 911 line.
- TRF RLS—The TRF RLS (transfer release) button is used to release a 911 call transferred to a 2-way line without disconnecting the 911 line.
- TRF—The TRF (transfer) button is used to initiate the transfer of a 911 call to a 2-way line.

Indicators

- 3.09 The **TRF** and line pickup buttons are illuminating buttons which are illuminated to indicate the call status on a particular line. Table B lists the various lamp states for particular call states.
- 3.10 A common audible signal is provided which sounds for any incoming call to the PSAP. The common audible signal also sounds to alert the attendant when a 911 calling party being forced held (in an on-hook condition) goes off-hook. In either case, the common audible signal is silenced upon attendant answer.



NOTE:

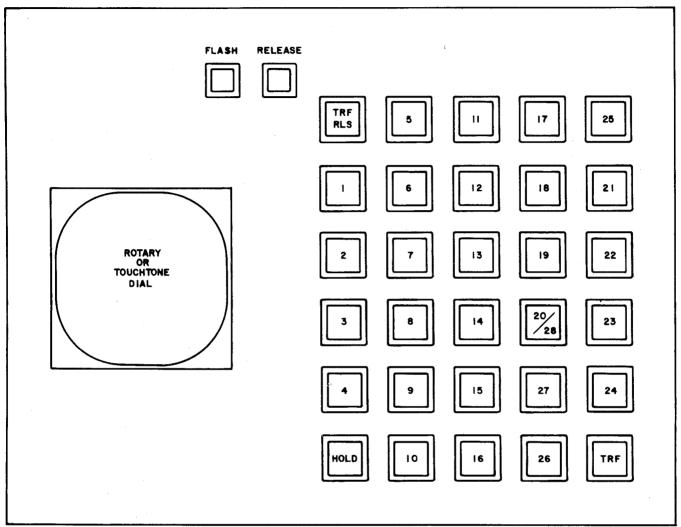
- 1. THE DIGITS I THROUGH II DENOTE LINE PICKUP BUTTONS FOR 911 LINES.
- 2. THE DIGITS IN CIRCLES, () THROUGH (4), DENOTE LINE PICKUP BUTTONS FOR EITHER 911 LINES, 2-WAY DIAL LINES, OR 2-WAY PRIVATE TIE LINES.

Fig. 5—Faceplate Layout of 682AA2 or 2682AA2 CALL DIRECTOR® Telephone Set

C. Tones

- 3.11 Standard tones (e.g. dial tone, busy tone, reorder tone) are provided for 2-way dial lines to a B911 PSAP.
- 3.12 Tones are provided by the B911 office to indicate particular call states for the 911 lines.The 911 lines cannot be used to originate calls. Reorder tone [120 interruptions per minute

(ipm)] and steady low tone (480 + 620 Hz) are provided to indicate unique call states for the 911 lines. Reorder tone is provided if a PSAP attendant attempts to originate a call using a 911 line. Reorder tone is also provided to indicate that a 911 call originated from a customer station served by the B911 office was abandoned before attendant answer or that a tandem 911 call from another local office was terminated by the calling party either before or after attendant answer.



NOTES:

- I. THE DIGITS I THROUGH 19 DENOTE LINE PICKUP BUTTONS FOR ALL 911 LINES.
- 2. THE DIGITS 21 THROUGH 27 DENOTE LINE PICKUP BUTTONS FOR EITHER
- 2-WAY DIAL LINES OR 2-WAY PRIVATE TIE LINES.

 5. THE LINE PICKUP BUTTON DENOTED BY THE DIGITS 20/28 MAY BE ASSIGNED FOR EITHER A 911 LINE, 2-WAY DIAL LINE OR 2-WAY PRIVATE TIE LINE.

Fig. 6—Faceplate Layout of 683AA3 or 2683AA3 CALL DIRECTOR Telephone Set

3.13 Steady low tone is provided when a customer line served by the B911 office is on an established 911 call to the PSAP attendant and the calling party hangs up after attendant answer. Steady low tone alerts the PSAP attendant that the calling party hung up. If optional called party hold is provided, the originating line is automatically held until the 911 line is released by the PSAP attendant. The PSAP attendant can remain active on the 911 call, or place the 911 call on hold to free the PSAP attendant to handle other calls, or

release the 911 call. If provided, the optional emergency ringback service may be initiated to signal an originating station that is being forced held.

D. Method of Operation

3.14 For a detailed description of the method of operation for PSAP attendant CALL DIRECTOR telephone sets, refer to item A(5) in Part 18.

TABLE B

LAMP INDICATIONS

LAMP CONDITION	SIGNAL D IN SEC		CALL STATE						
	ON OFF								
DARK * *		*	IDLE LINE ANSWERED CALL CONNECTED TO THE ATTENDANT						
STEADY	STEADY * *								
LTR (30 IPM)	1.610-1.710	0.29-0.39	CALL TRANSFER INITIATED (NOTE 1)						
FLASH (60 IPM)	0.45-0.55	0.45-0.55	OFF-HOOK STATION CONNECTION BEING HELD (NOTE 2)						
FAST FLASH (120 IPM)	0.22-0.28	0.22-0.28	UNANSWERED CALL ON THE INDICATING LINE (NOTE 3)						
WINK (120 IPM)	0.367-0.373	0.02-0.05	ON-HOOK STATION CONNECTION BEING HELD (NOTE 4)						

NOTES:

- LTR (LAMP TRANSFER RATE): LAMP SIGNAL RATE OF 911 LINE LAMP AND 2-WAY LINE LAMP WHEN A 911 CALL IS TRANSFERRED TO A 2-WAY DIAL OR TIE LINE, AND OF TRF LAMP DURING SETUP OF TRANSFER
- 2. FLASH: LAMP SIGNAL RATE WHEN AN ON-HOOK CALLING STATION BEING FORCED HELD GOES OFF-HOOK. (OPTIONAL CALLING LINE STATUS)
- 3. FAST FLASH: LAMP SIGNAL RATE FOR ALL INCOMING CALLS ON 911 LINES AND 2-WAY LINES
- 4. WINK: LAMP SIGNAL RATE WHEN A CALLING STATION IS ON-HOOK, BUT THE CONNECTION IS BEING FORCED HELD (OPTIONAL CALLING LINE STATUS INDICATION) OR WHEN A 2-WAY DIAL LINE IS BEING HELD
- * NOT APPLICABLE

Incoming 911 Call

- 3.15 The common audible signal sounds (1.0 second ON; 3.0 seconds OFF) at the 911 attendant position. The line lamp of the incoming 911 line operates at fast flash (120 ipm). The 911 attendant depresses the locking-type line button associated with the flashing lamp, the common audible signal silences, and the line lamp changes from fast flash to steady.
- 3.16 If the calling party goes on-hook before the attendant answers the call, the attendant will hear reorder tone (120 ipm) at answer indicating the calling party hung up.

3.17 After the 911 call is answered, the attendant controls the call (nontandem 911 calls only) even if the calling party goes on-hook.

Attendant Disconnect

3.18 To disconnect an incoming 911 line, the attendant momentarily operates the *RELEASE* button on the CALL DIRECTOR telephone set. The 911 line button releases, the line lamp extinguishes, and the 911 line is released.

Hold

3.19 The attendant can place an off-hook 911 line or a 2-way dial line on hold (2-way tie lines

cannot be placed on hold) by momentary operation of the *HOLD* button on the CALL DIRECTOR telephone set. The line button releases and the line lamp changes from steady to wink (120 ipm). To remove the caller from hold, the attendant depresses the winking line button, which reestablishes the talking path between the calling party and the 911 attendant and causes the line lamp to change from wink to steady.

3.20 When the originating party on a nontandem 911 call goes on-hook prematurely during conversation with the attendant and does not go off-hook in response to emergency ringback, the attendant may place the 911 line on hold by momentary operation of the *HOLD* button. Steady low tone alerts the attendant that the originating party hung up. If the originating party on a tandem 911 call goes on-hook, the 911 call cannot be held. In this case, reorder tone is returned to the attendant.

Switchhook Status

3.21 For a completed nontandem 911 call (with the calling station on-hook) when the attendant operates the HOLD button, the 911 line pickup button releases and the 911 line lamp changes to wink. When the 911 caller goes off-hook, the 911 line lamp changes from wink (120 ipm) to flash (60 ipm) and the switchhook status common audible signal (buzzer) sounds to alert the attendant. The attendant depresses the flashing line pickup button, the buzzer silences, the flashing lamp changes to steady, and the talking path between the 911 caller and the attendant is reestablished. Optional switchhook status can be provided only for nontandem 911 calls.

Emergency Ringback

- 3.22 If an originating party on a nontandem 911 call goes on-hook prematurely, optional emergency ringback, if provided, may be initiated by the attendant momentarily operating the **FLASH** button. For emergency ringback the B911 office returns audible ringing tone to the attendant when the calling line receives emergency ringback.
- 3.23 Emergency ringback may also be initiated to signal a party on a nontandem 911 call who remains off-hook but does not respond. In this case, the off-hook station receives one burst of receiver off-hook tone and the attendant receives

one burst of audible ringing tone before the talking connection is restored.

Call Transfer

- 3.24 To initiate a transfer, the attendant momentarily depresses the nonlocking *TRF* button. This causes the internal lamp of the *TRF* button to operate at the lamp transfer rate (30 ipm) on the CALL DIRECTOR set initiating the call, and to light steadily on all other CALL DIRECTOR sets. The attendant then depresses the desired 2-way line (dial or private) locking-type button. This operates the transfer switch and releases the 911 line pickup key. The *TRF* button lamp goes dark, the 911 line lamp and 2-way line lamp change to the lamp transfer rate (30 ipm).
- 3.25 If the call is transferred to a 2-way private line, dialing is not required since the private facility is automatically signaled. If the call is transferred to a 2-way dial line, after receiving dial tone, the attendant dials the desired telephone number.

TELEPHONE COMPANY

3.26 Not applicable.

4. SYSTEM OPERATION

HARDWARE

- 4.01 No unique system hardware is required at the B911 office to provide B911 service.
- 4.02 Line access trunk circuits SD-1A319-01, -05 provide the system interface for outgoing
 911 lines to the B911 PSAP. The SD-1A319-01, -05 line access trunk circuit provides for the optional switchhook status, called party hold, and emergency ringback capabilities. Each 911 line to a B911 PSAP requires one line access trunk circuit.

OFFICE DATA STRUCTURES

A. Translations

4.03 Generally, 911 calls to a B911 PSAP are completed using 3/6 digit, DN, route index (RI), and trunk translations. For detailed information concerning translations and data structures, refer to items D(1) through D(3) in Part 18. Basic 911 service uses the following type translations.

- 3/6-Digit Translations
- 911 DN Auxiliary Block
- RI Expansion
- TGN Translator
- TCC Expansion
- Master Scanner (MSN) Translator

3/6-Digit Translations

4.04 The dialed digits 911 are translated via 3/6-digit translations to a 7-digit intraoffice DN. The digits 911 are translated as call type 28, which indicates simulated dialing of a 7-digit intraoffice DN. The 7-digit intraoffice DN associated with call type 28 is obtained and 3-digit translations are reentered to obtain rate and route data for the 7-digit intraoffice DN (call type 5). Regular DN translations are done for the 7-digit DN obtained.

911 DN Auxiliary Block

4.05 DN translations include a subtranslator word (type 7), which provides the address of the 911 DN auxiliary block. Refer to Fig. 7 for data provided in the 911 DN auxiliary block. For B911 service, only a 2-word DN auxiliary block is used since call forwarding and make-busy options are not available with B911 service. Any assigned DN is valid as a routing number. The DN has a terminating major class of 28 and a program index of three for a B911 PSAP with ringing. The RI in word 0 points to the TGN assigned for the trunk group containing the line access trunk circuits used for the 911 lines to the B911 PSAP.

RI Expansion

4.06 An RI is assigned to route 911 calls via a special line access trunk group to the PSAP.
RI expansion data yields the next RI and the TGN containing the 911 line access trunks. Since alternate routing is not provided with B911 service, the next RI equals stop. A free call is indicated when return supervision equals zero (RS = 0). The TGN is translated via the TGN translator to obtain the TNN. The trunk class code (TCC) data is obtained from translating the TNN.

TGN and TNN Translators

4.07 The TGN auxiliary block provides the trunk group type, number of trunk members, and the trunk network number (TNN) assignments. The TNN to TGN translator provides the member number, TCC, and TGN.

TCC Expansion Table

4.08 The 4-word TCC expansion table (Fig. 8) contains service class data for the 911 line access trunk circuits. The emergency ringback option is indicated by item ERF in word 4. Item CPI equals 039 for the special line access trunk circuits. Item OGT-ESB equals one indicating an outgoing trunk to a PSAP.

MSN Translator

4.09 Each special line access trunk circuit (CPI = 039) has two scan points assigned on the master scanner. The line side scan point (SC00) is assigned TPI = 40 and the trunk side scan point (SC01) is assigned TPI = 41. Each scan point requires one MSN PTW.

B. Parameters/Call Store

4.10 Not applicable.

FEATURE OPERATION

4.11 The No. 1/1A ESS office providing B911 service for a PSAP completes 911 calls originated from station lines served by that office or incoming via the message network (trunks) from other offices. The No. 1/1A ESS office completes 911 calls similar to other line or trunk calls completed to a line, except line access trunk circuits are used for the one-way outgoing (terminating service only) 911 lines to the PSAP. The line access trunk circuits provide the capability for optional called party hold, switchhook status, and emergency ringback services only for 911 calls from customer lines served by the B911 office.

A. Line Originated 911 Call

4.12 When a 911 call is originated from a line served by the B911 office, the digits are collected in an originating register and interpreted using 3-digit translations. The 3-digit translator yields a rate and route pattern call type 28

j	* 23	22 21 20 19	18	17	16	15			12	11	10				6	5 _]	4		2	1	0)
WORD O		WRDN		0	0					R	I						0	0	0	PI	VD.
WORD 1		RING	C _{FB} L	0	0	0	0	0	0	SL	0	0	0	0	0		,	TMAJ			

^{*} BIT 23 DOES NOT EXIST IN THE TRANSLATION WORDS FOR NO. 1 ESS. IT IS EQUAL TO ZERO IN THE NO. 1A ESS.

WORD O WRDN = WORD NUMBER EQUALS 2 FOR B911 SERVICE

RI = ROUTE INDEX ASSIGNED FOR 911 SPECIAL LINE ACCESS TRUNK GROUP

PIND = PROGRAM INDEX EQUALS 3 FOR 911 SERVICE

WORD 1 RING = RINGING CODE ASSIGNED FOR 911 SPECIAL LINE ACCESS TRUNK GROUP

CFBL = CALL FORWARD BUSY LINE EQUALS O FOR B911 SERVICE SINCE

CFBL IS NOT AVAILABLE WITH B911 SL = SPECIAL LINE EQUALS 1 FOR B911

TMAJ = TERMINATING MAJOR CLASS EQUALS 28 FOR RINGING PSAP

Fig. 7—911 DN Auxiliary Block Data for B911 Service

	* 23	22	18 17	16 15	14	11 10 9	8 7	6 3	2	1 0
WORD 1							I C _T	SUPERVISION		TU
WORD 2										
WORD 3										
WORD 4			#	ERF		PAD		CPI		

^{*} BIT 23 DOES NOT EXIST IN THE TRANSLATION WORDS FOR NO. 1 ESS. IT IS EQUAL TO ZERO IN THE NO. 1A ESS.

OGT-ESB

NOTE: ONLY TRANSLATION DATA ITEMS FOR BASIC 911 SPECIAL LINE ACCESS TRUNK CIRCUITS ARE SHOWN.
OTHER TCC DATA ITEMS IN WORDS 1 THROUGH 4 ARE OMITTED FOR CLARITY.

WORD 1 TU = TRUNK USAGE EQUALS 10 (TWO-WAY TRUNK)

SUPERVISION = EQUALS 0100 FOR HIGH-LOW REVERSE BATTERY

ICT = IDLE CIRCUIT TERMINAL (EQUALS 1)

WORD 4 CPI = CIRCUIT PROGRAM INDEX EQUALS 039 (DECIMAL)

PAD = SET TO 10 INDICATING MESSAGE TRUNK

ERF = EMERGENCY RINGBACK FLASH SET TO 1 IF INDICATED, 0 IF NOT INDICATED

OGT-ESB = OUTGOING TRUNK TO EMERGENCY SERVICE BUREAU EQUALS 1

Fig. 8—TCC Expansion Table Data for B911 Service

(CT = 28) which causes the 3-digit 911 code to be expanded to a 7-digit intraoffice directory number (DN). The expanded 7-digit DN is then translated as if the 7-digit DN had been dialed.

- block provides the data for DN translations. The DN translations provide program index (equals 3 for 911 service), terminating major class, route index, and ringing code data. Terminating major class code 28 is used for the DN associated with the special line access trunk group to which ringing can be applied. Route index (RI) expansion identifies the trunk group number (TGN) assigned for 911 service. TGN, TNN, and TCC translations are used to hunt and select an idle 911 trunk member.
- After digit collection, DN, TGN, TNN, TCC, and RI translations are completed, a network path is reserved between the calling line and an idle special line access trunk circuit (911 line) to the PSAP. If all 911 lines are busy, the call is given busy treatment. Otherwise, when an idle 911 line is found, a network talking path is reserved, ringing is connected to the 911 line, and audible ringing tone is connected to the calling line. When an idle 911 trunk member is seized, regular ringing (loop-type ringdown) is connected to the 911 line. Ringing is given until the 911 call is answered at the PSAP or the calling line abandons. When the call is answered, answer (off-hook signal) is returned to the ESS office causing ringing and audible ringing tone to be removed and the network talking path connections between the calling line and 911 line to be completed.
- 4.15 Although the network connection is physically a line-to-trunk connection, it is treated as an intraoffice line-to-line connection with ring-trip and abandon handled accordingly. If the call is abandoned prior to answer, ringing and audible ringing tone are removed; however, the line pickup lamp associated with that 911 line at the PSAP may momentarily remain illuminated. paragraphs 3.09 and 3.10 for line pickup lamp information. Upon answer, the PSAP attendant can determine the calling line status via the absence or presence of reorder tone (120 ipm). calling line abandoned prior to answer, reorder tone is connected to the 911 line if an off-hook signal is received from the PSAP indicating attendant answer after the call is abandoned. Reorder tone remains connected until on-hook is received for that 911 line.

- 4.16 After a 911 call is established, the PSAP attendant can hold the connection to the calling line (regardless of calling party actions) and perform other optional call control functions (if provided) as long as the attendant remains on the call. When the attendant releases from a 911 call, receipt of the on-hook signal automatically causes the network connections to be released (forced disconnect) and the 911 line to be idled.
- 4.17 Figure 9 is a flow diagram of a line originated 911 call. Seizure of a 911 line, abandon before answer, called party hold, forced disconnect, switchhook status, and emergency ringback are discussed in the following paragraphs.

911 Line Seizure

- The trunk group containing the line access 4.18 trunks used for 911 lines is accessed via route index expansion of the route index obtained from the 911 DN auxiliary block. Route index expansion yields the TGN. Regular trunk translations are done for the TGN to obtain the TNN. TCC. and charging data. Trunk translations are used to hunt for an idle line access trunk (911 line). If no idle 911 line is found, busy tone is given to the originating line (or trunk). Alternate routing (using a next RI) is not allowed for 911 calls. When an idle 911 line is found, 20-Hz ringing is given to the 911 line and audible ringing tone is returned to the calling line or trunk. When answer (ring-trip) is received, network connections are made for the talking path. After answer, the call is supervised for disconnect and attendant requests for optional services.
- 4.19 A 911 line cannot be seized from the PSAP to originate a call since 911 lines are one-way outgoing lines to the PSAP. If an attempt is made to seize a 911 line for call origination, when the off-hook signal is detected, reorder tone (120 ipm) is connected to the line access trunk until an on-hook signal is received for that trunk (911 line). When on-hook is received, reorder tone is disconnected and that trunk is idled.

Call Abandon

4.20 The originating line (or trunk) is supervised for on-hook (abandon) prior to PSAP attendant answer. If the call is abandoned before answer is received, standard abandon actions occur. Audible ringing tone is disconnected from the originating

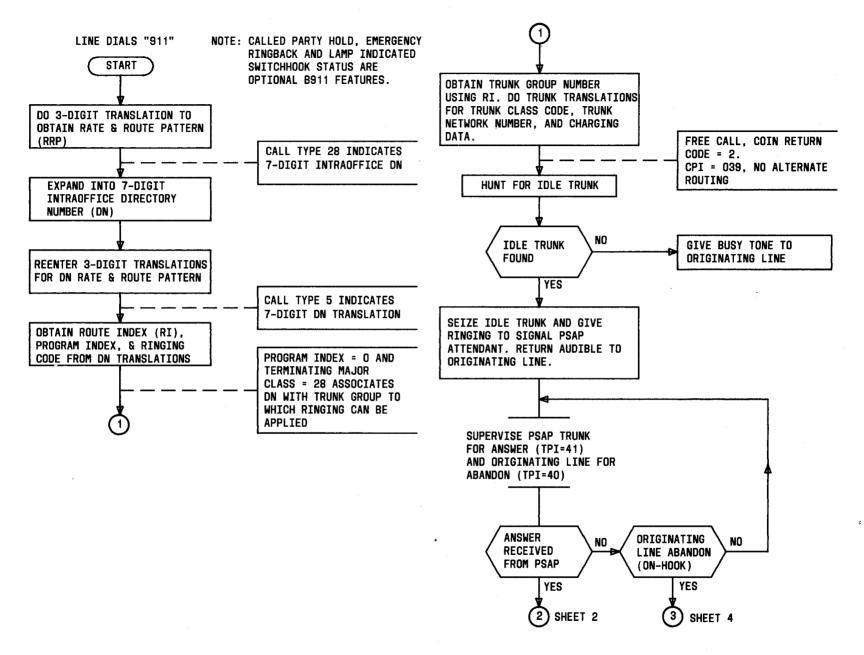


Fig. 9—Line Originated 911 Call Flow Diagram (Sheet 1)

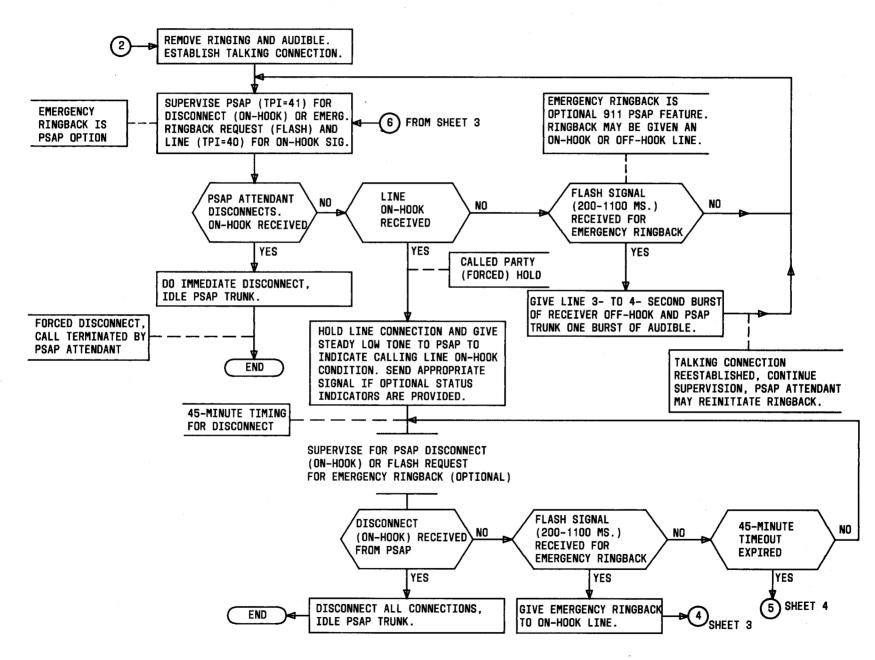


Fig. 9—Line Originated 911 Call Flow Diagram (Sheet 2)

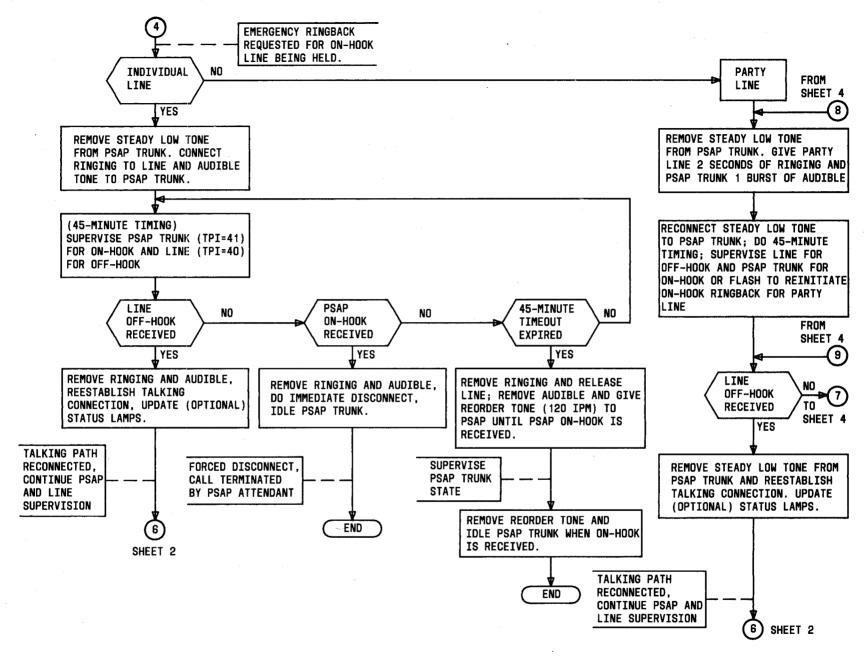


Fig. 9—Line Originated 911 Call Flow Diagram (Sheet 3)

1.3.

1

,

a j

Ì

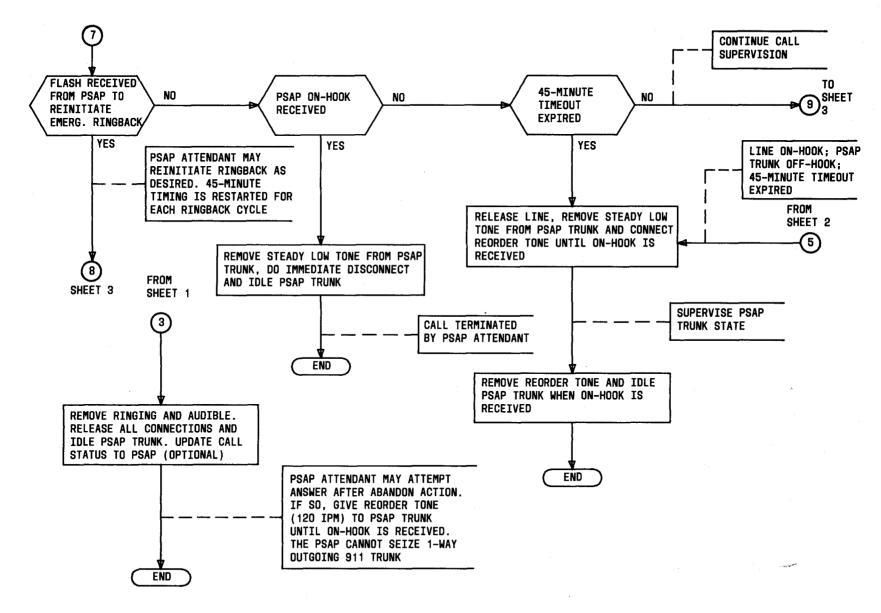


Fig. 9—Line Originated 911 Call Flow Diagram (Sheet 4)

line (or trunk), ringing is removed from the 911 line, and the 911 line is idled.

4.21 When a 911 call is abandoned, the line pickup button on the PSAP CALL DIRECTOR may momentarily continue to indicate an unanswered call on that line. If an attempt is made to answer a call that has been abandoned, reorder tone is connected to the 911 line. In this case, the 911 line is treated the same way a 911 line origination attempt is treated.

Called Party Hold

- 4.22 Called party hold is provided only for line originated 911 calls. Trunk originated 911 calls cannot be forced held. With called party hold, the originating line is automatically held by the B911 office as long as off-hook is returned for the 911 line, regardless of the originating line off-hook or on-hook status.
- 4.23 During a forced hold condition, supervision is maintained for the originating line and the 911 line. The line access trunk circuit is equipped with a line side ferrod for calling line supervision and a trunk side ferrod for supervision of the 911 line. The line side scan point (scan point 0) is assigned the trunk program index (TPI) of forty (TPI = 40). The trunk side scan point for the 911 line (scan point 1) is assigned TPI = 41.
- 4.24 Called party hold permits the originating line to be manually traced regardless of calling party switchhook actions. While the originating line is off-hook, the talking connection to the PSAP attendant is maintained. If the originating line returns on-hook, the originating line is disconnected from the 911 line, but is forced held at the B911 office. That is, the originating line is not released and idled. Steady low tone is connected to the 911 line to alert the attendant that the calling party has gone on-hook. If the optional switchhook status service is provided, the attendant also receives a visual indication of the calling line status. During a forced hold condition, four possible actions can occur.
 - (1) **911** Line Returns On-Hook—The PSAP attendant may release from the call, causing the connections to be immediately released. Steady low tone is removed, all connections are released, and the 911 line is idled.

- (2) **Emergency Ringback**—If provided as an optional service, the PSAP attendant may initiate emergency ringback by causing a flash signal to be sent to the B911 office. During called party hold, receipt of an on-hook flash signal initiates emergency ringback treatment.
- (3) Originating Line Returns Off-Hook—When a line that is being forced held goes off-hook, steady low tone is disconnected from the 911 line and the talking connection is reestablished.
- (4) **45-Minute Timeout**—If none of the above events occur within the 45-minute timeout period, the originating line is released and idled, steady low tone is disconnected from the 911 line and reorder tone is connected to the 911 line. When the on-hook signal is received, reorder tone is disconnected and the 911 line is idled.

Forced Disconnect

d.25 Forced disconnect is provided to prevent 911 lines from being tied up (kept busy) by originating lines remaining off-hook. A PSAP attendant can terminate a 911 call at any time by releasing (disconnecting) from the call. When an on-hook signal with a duration of at least 1.2 seconds (which is greater than the flash timing period), is received via scan point 1 (TPI 41), the 911 line is disconnected and idled. Any line or trunk originated 911 call may be terminated via forced disconnect. In no way will calling party switchhook actions prevent the 911 line from being released. If a trunk originated call, the trunk is automatically released in 36 to 42 seconds if trunk disconnect is not received prior to time out.

Switchhook Status

may be optionally provided switchhook (on-hook and off-hook) status indications for line originated 911 calls. Optional switchhook status cannot be provided for trunk originated calls. When provided, the switchhook status of an originating line being held is indicated via the line pickup keylamp indications. Refer to Table B. Switchhook status is supervised via the line side ferrod, scan point 0 (TPI 40), of the line access trunk circuit. Reverse battery supervision is used for switchhook status. Direct current signaling to the PSAP initiates the appropriate lamp indications.

Emergency Ringback

- 4.27 Emergency ringback is an optional service provided for the 911 lines by specifying the ringback option in the fourth word of the trunk class code translation. Emergency ringback cannot be provided for trunk originated calls. In response to an attendant request, the PSAP customer premises equipment generates a timed on-hook flash signal of approximately 500-ms duration. Timing (200 to 1100 ms) is done at the B911 office to interpret the signal. Emergency ringback may be initiated for either an on-hook or off-hook originating line to signal the calling party.
 - (a) Off-Hook Ringback—A PSAP attendant has no indication of the type of call origination (line or trunk) when the call is established and the originating line or trunk is off-hook. If emergency ringback is requested and an incoming trunk connection exists, the flash is absorbed and no change occurs on the talking connection. For emergency ringback to an off-hook originating line, a 3- to 4-second burst of receiver off-hook tone is connected to the originating line and one burst of audible ringing tone is connected to the 911 trunk. After this action is completed, the talking connection is restored. The attendant may flash and repeat the off-hook ringback if desired.
 - (b) **On-Hook Ringback**—Emergency ringback differs for individual and party lines as follows:
 - (1) For an individual line, when emergency ringback is initiated, the line is given regular ringing and the 911 line is given audible ringing tone. This condition will continue until either the originating line returns off-hook, the 911 line returns on-hook, or a 45-minute timeout occurs. originating line goes off-hook during ringback, the talking connection is reestablished. the 911 line returns on-hook, all connections are released and the 911 line is idled. neither of these two actions occurs within a 45-minute period, the connection is released and reorder tone (120 ipm) is connected to the 911 line until on-hook is received for the 911 line.
 - (2) When the originating line is a party line and ringback is requested, the party line

is given 2 seconds of ringing and the 911 line is given one burst of audible ringing tone. All lines on a party line will be rung during emergency ringback. After the party line on-hook emergency ringback cycle, the steady low tone is reconnected to the 911 line if the originating line is still on-hook. The attendant may flash again if desired and repeat the ringback cycle. If the originating line does not return off-hook or the 911 line does not return on-hook within a 45-minute period following the last emergency ringback request, the connection is released and the 911 line is given reorder tone (120 ipm) until the 911 line is released by the attendant and on-hook is received. Each time a request for emergency ringback is received, the 45-minute timing period is restarted. .

B. Trunk Originated 911 Call

- 4.28 A trunk originated 911 call is completed in a similar manner as a line originated 911 call. The digits are received, collected and translated as for any incoming trunk call. After the PSAP DN is obtained the call is completed as described for a line originated 911 call. The resulting network connection is treated as an incoming trunk-to-line call connection. Ringing is connected to the 911 line and audible ringing tone is connected to the originating trunk. Figure 10 depicts a trunk originated 911 call.
- If the 911 call originated from an office 4.29 which absorbs the first digit (digit 9), the digit 9 is generated using the two digits (11) on incoming trunks feature. For example, a customer served by a step-by-step office dials 911 and the step-by-step office absorbs the digit 9. The two digits (11) on incoming trunks feature provides for the collection of two digits on incoming trunk groups prior to tandem digit analysis, which checks for the two digits 11. If the two digits are 11, tandem translations will cause the digit 9 to be inserted prior to the 3-digit translation. Generation of the digit 9 is uniquely determined according to the tandem trunk group number defined by the tandem table record translation.
- 4.30 Abandon prior to answer is discussed in paragraphs 4.20 and 4.21. Forced disconnect is discussed in paragraph 4.25. For forced disconnect, the 911 line is released immediately and on-hook is returned to the originating office.

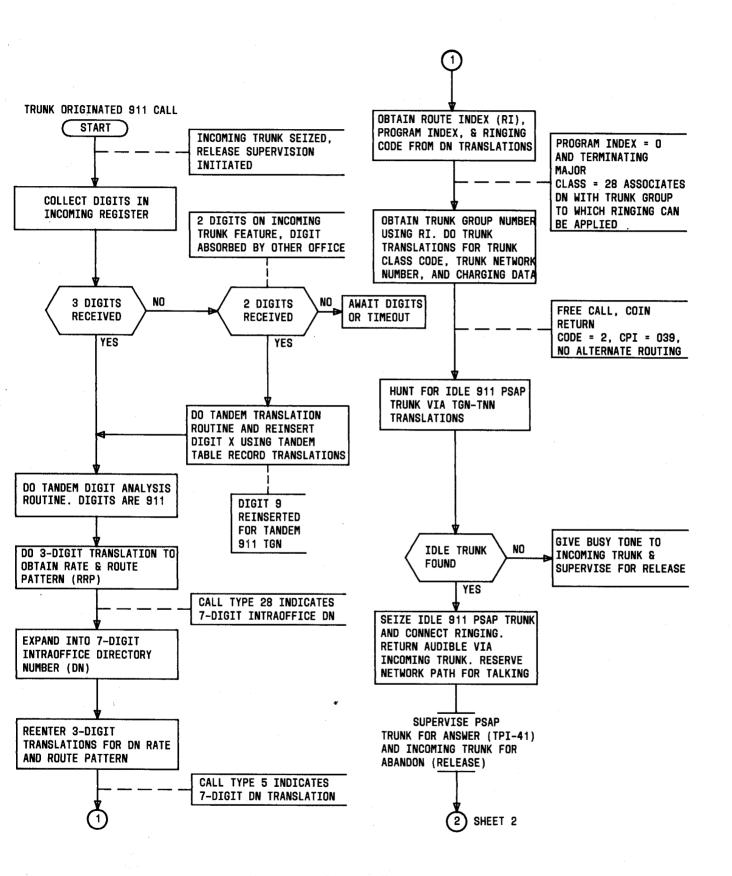


Fig. 10—Trunk Originated 911 Call Flow Diagram (Sheet 1)

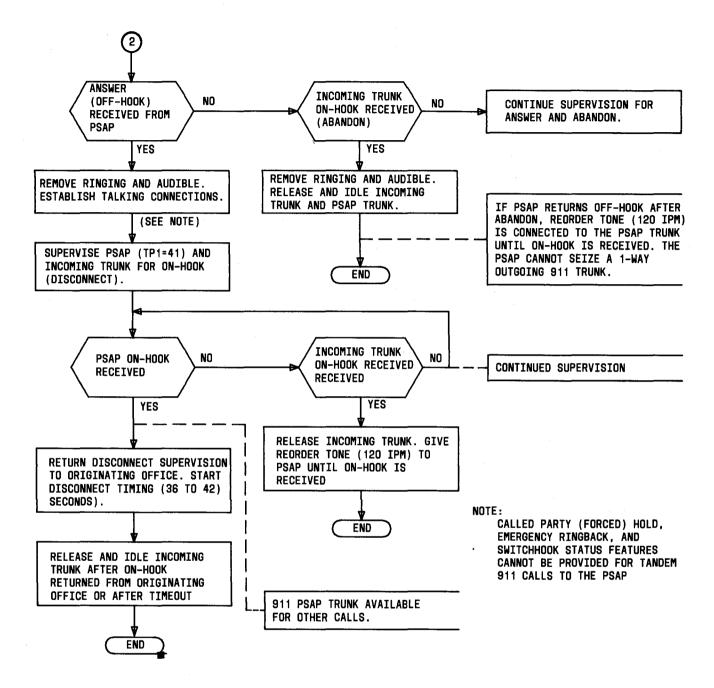


Fig. 10—Trunk Originated 911 Call Flow Diagram (Sheet 2)

If disconnect is not received within 36 to 42 seconds, the incoming trunk is automatically released. Called party hold, calling line status, and emergency ringback services are not provided for trunk originated 911 calls.

CHARACTERISTICS

5. FEATURE ASSIGNMENT

- 5.01 The B911 feature is available on a per system basis. A No. 1/1A ESS can serve one B911PSAP per public rate center.
- 5.02 A B911 PSAP may be served by one or more telephone offices. Generally, if more than one B911 PSAP is required in a B911 service area, each PSAP will be served by a different office since most telephone offices typically serve only one public rate center.

6. LIMITATIONS

OPERATIONAL

- 6.01 The maximum number of 911 calls to a PSAP that can be established at any particular time depends on the number of 911 lines provided for that PSAP. Queueing is not provided for 911 calls to a busy PSAP. If all 911 lines are busy, busy tone is given the calling party.
- 6.02 Optional called party hold, switchhook status, and emergency ringback services cannot be provided for incoming 911 calls from other offices or customer premises switching equipment.
- 6.03 Selective routing, alternate routing, and central office transfer are not available with the B911 feature. The 8A Key Telephone System provides for transfer capabilities at the B911 PSAP customer premises.

ASSIGNMENT

- 6.04 A B911 PSAP having an 8A Key Telephone System may have up to twenty one-way incoming 911 lines; up to eight 2-way dial lines, tie lines, or any combination thereof; and up to eight CALL DIRECTOR telephone sets.
- 6.05 Only one B911 PSAP DN may be assigned per public rate center served by the B911 office.

7. INTERACTIONS

STATIC

7.01 Not applicable.

DYNAMIC

The E911 feature affects the services available in a 911 service area previously having B911 service. For example, assume a B911 service area where each B911 PSAP is directly served by a separate local office and each B911 PSAP is provided the optional called party hold, switchhook status, and emergency ringback services. If part of the B911 service area later requires E911 service, the B911 PSAPs can become part of the E911 network. However, the B911 offices which directly served the B911 PSAPs become part of the E911 network as local offices and must route all 911 calls to the E911 tandem office, which then routes all 911 calls to the correct PSAP. In this case the B911 office no longer directly serves the B911 PSAP. The 911 call is completed via the E911 tandem office to the E911 PSAP. The optional services previously provided for the B911 PSAP are no longer available since tandem trunking is used to complete the 911 Thus E911 service may affect an existing B911 service area.

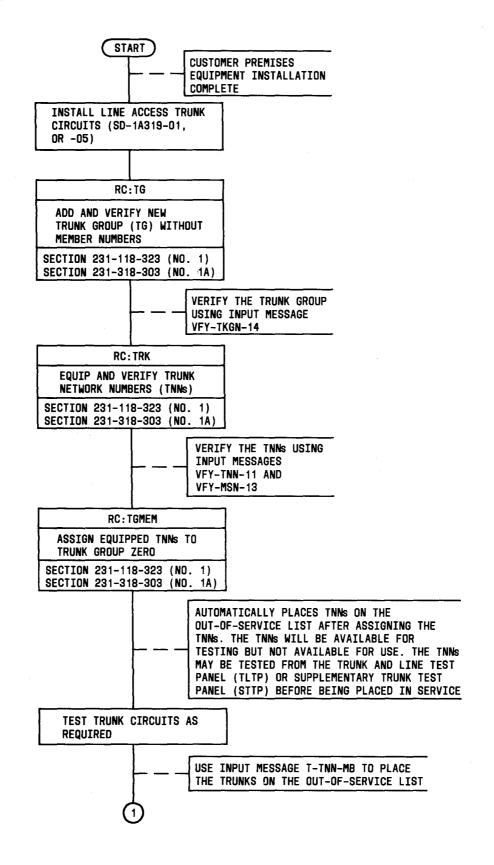
8. RESTRICTION CAPABILITY

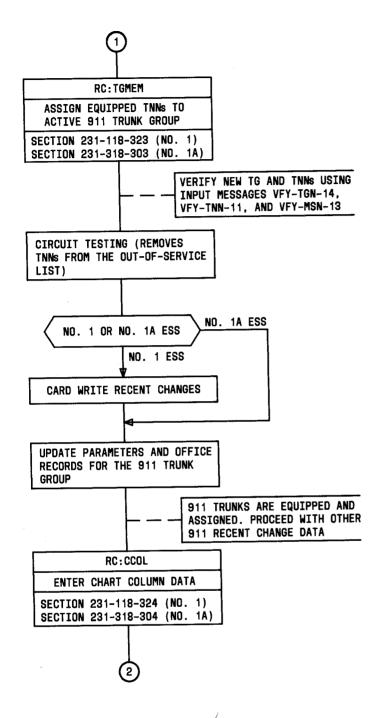
8.01 Not applicable.

INCORPORATION INTO SYSTEM

9. INSTALLATION/ADDITION/DELETION

basis and does not require parameters or unique system hardware. The B911 PSAP customer premises equipment (8A Key Telephone System) must be available or installed at the customer premises. The line access trunk circuits SD-1A319-01 or -05 must be equipped for the 911 lines to the PSAP. Recent change (RC) messages are used to add, change, and/or delete translation information required for the B911 feature. For information regarding the 8A Key Telephone System, refer to items A(2) through A(8) in Part 18. Figure 11 is a flowchart for adding a B911 PSAP.





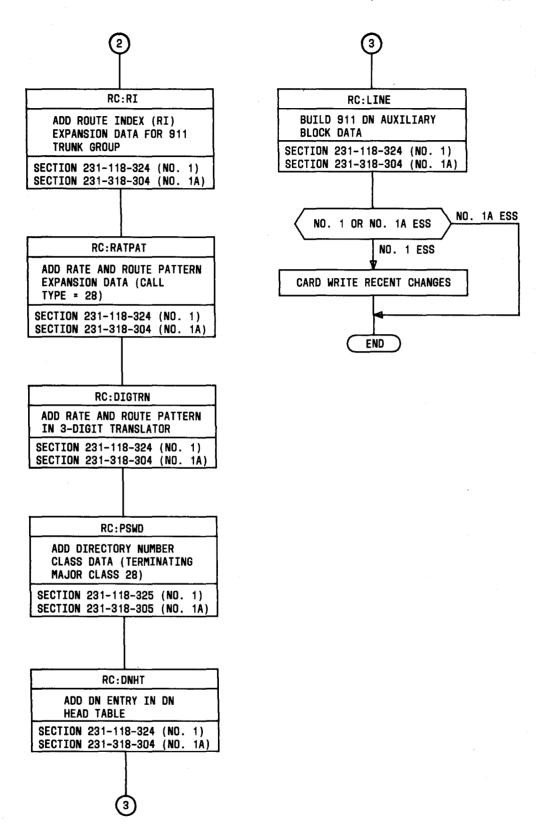


Fig. 11—Flowchart for Adding a B911 PSAP

10. HARDWARE REQUIREMENTS

COST FACTORS

Line access trunk circuits SD-1A319-01 or 10.01 -05 are equipped for the outgoing 911 lines to the PSAP customer premises equipment. One line access trunk circuit SD-1A319-01 or -05 is equipped for each 911 line provided for a PSAP. The -05 circuit version is the miniaturized trunk Each equipped line access trunk circuit has one trunk link network (TLN) appearance and requires two supervisory scan points and five signal distributor (SD) points. Trunk order code 03900 (for SD-1A319-01) or 03902 (for SD-1A319-05) is applicable when reverse battery on-hook/off-hook supervision for the optional switchhook status is not required for the PSAP. Trunk order code 03901 (for SD-1A319-01) or 03903 (for SD-1A319-05) is applicable when reverse battery on-hook/off-hook supervision is required to provide the optional switchhook status for the PSAP.

DETERMINATION OF QUANTITIES

10.02 The number of outgoing 911 lines to a B911 PSAP is traffic engineered by the Business Services Facilities organization; however, the B911 customer decides how many simultaneous 911 calls a PSAP can handle. The customer decides the number of attendant positions to provide for a PSAP.

10.03 A minimum of two 911 lines should be equipped for each PSAP. Tariff regulations specify that a minimum of P.01 service be provided. This means that at peak demand, a maximum of one call per hundred could be blocked. The average busy season busy-hour load must be developed. After developing the busy-hour load per main station, the busy-hour load offered to a particular trunk group (of line access trunks for the 911 lines) can be calculated. As a minimum, the Wilkinson basic trunk capacity tables are used. Refer to item A(9) in Part 18.

11. SOFTWARE REQUIREMENTS

COST FACTORS

A. No. 1 ESS

Fixed

- 11.01 The following memory is required whether or not B911 service is provided.
 - Generic (program store)—Approximately 1200 words existing in the base generic program are used.

Conditional

11.02 Not applicable.

Variable

- 11.03 The following program store memory is required for translations when B911 service is provided.
 - DN translator—4 words per B911 PSAP DN
 - RI expansion table—2 words per RI for the 911 line access trunk group
 - TNN-to-TGN PTW-1 word per TNN plus 1 additional word if equipped for carrier group alarm (CGA)
 - MSN PTW-2 MSN PTW words per 911 line access trunk circuit
 - TCC expansion—4 words per trunk class code
 - TGN translator—4 words per outgoing 911 trunk group

B. No. 1A ESS

Fixed

11.04 The following memory is required whether or not B911 service is provided.

• Generic (program store and file store)—Approximately 1500 words existing in the base generic program are used.

Conditional

11.05 Not applicable.

Variable

- 11.06 The following unduplicated call store and file store memory is required for translations when B911 service is provided.
 - DN translator—4 words per B911 PSAP DN
 - RI expansion table—2 words per RI for the
 911 line access trunk group
 - TNN-to-TGN PTW-1 word per TNN plus 1 additional word if equipped for carrier group alarm
 - MSN PTW-2 MSN PTW words per 911 line access trunk circuit
 - TCC expansion—4 words per trunk class code
 - TGN translator—4 words per outgoing 911 trunk group

DETERMINATION OF QUANTITIES

11.07 Memory items are provided as stated above in COST FACTORS.

PROCESSOR TIME

- 11.08 The approximate real-time cycles required for a line-originated 911 call through disconnect are as follows:
 - No. 1 ESS-4200 cycles
 - No. 1A ESS-8400 cycles
- 11.09 The approximate real-time cycles required for a trunk-originated 911 call through disconnect are as follows:
 - No. 1 ESS—3950 cycles
 - No. 1A ESS-7900 cycles

11.10 The cycle time for a No. 1 ESS is 5.5 microseconds per cycle. The cycle time for a No. 1A ESS is 0.7 microsecond per cycle.

FEATURE DEFINING SET CARDS

- 11.11 Not applicable.
- 12. DATA ASSIGNMENTS AND RECORDS

TRANSLATION FORMS

- **12.01** Record keeping forms used for the B911 feature are as follows:
 - ESS 1101—Directory Number Record: The route index, program index, ringing code, and terminating major class are associated with the directory number assigned for 911 emergency service calls.
 - ESS 1201—Miscellaneous Trunk Frame Record: The trunk group, trunk network number, trunk class code, CPD, SD, and MSN assignments are associated on this record.
 - ESS 1202—Trunk Group Record: ESS 1203 Trunk Network Number Record: The trunk group number, trunk class code, trunk network number, and trunk order code are associated on these forms.
 - ESS 1204—Trunk Class Code Record: Trunk class characteristics including emergency ringback and outgoing trunk to emergency service bureau are specified on this form.
 - ESS 1300—Three-Digit Translation: The rate and route pattern is specified for the 911 code and subsequent 7-digit simulated directory number.
 - ESS 1303—Trunk and Service Circuit Route Index Record: The TGN, coin return code (=2), free call (✓), option indicator (=01), and next route index (=stop) are specified for the assigned route index.
 - ESS 1304—Rate and Route Chart: Regular (REGL) routing and charging (CHG=000) are entered for the chart and column assigned for 911 calls.

• ESS 1305—Rate and Route Pattern Record: Call type 28 is entered for the digits 911 which are expanded into a 7-digit intraoffice directory number. Call type 05 is entered for the expanded intraoffice directory number. The 7-digit directory number is associated with a route index number on the ESS 1101 form.

RECENT CHANGES

12.02 Standard recent change messages and keywords are used for B911 service to build the translations required for the trunks, trunk class codes, chart column, RI expansion, rate and route pattern, and DN translations. No new messages are required for these standard types of recent changes. The messages used for these types of recent changes are listed in Table C. For detailed RC procedures, refer to items A(10) through A(17) in Part 18.

13. TESTING

13.01 No special tests are used to verify that the B911 feature, per se, has been properly

assigned. Results of recent change messages used to enter the translation data are verified using the appropriate input messages specified in the particular RC procedures, items A(10) through A(17) in Part 18. For detailed information concerning input and output messages, refer to C(1) through C(4) in Part 18.

13.02 After the feature has been assigned, 911 calls can be made to assure that 911 calls are completed to the B911 PSAP and to verify the B911 PSAP optional services if provided.

14. OTHER PLANNING TOPICS

14.01 No special planning is required for the B911 feature per se. The planning required for 911 service depends on the type of 911 service, B911 or E911, and the customer options desired. General considerations are discussed in paragraphs 2.07 through 2.29.

TABLE C

RC MESSAGES FOR B911 SERVICE

TASK	RC MESSAGE
Add New TG Without Members	RC:TG
Equip TNN(s)	RC:TRK
Assign Equipped TNNs To Active TG	RC:TGMEM
Build TCC Expansion Table	RC:PSWD
Enter Chart Column Data	RC:CCOL
Add RI Expansion Data	RC:RI
Add Rate And Route Pattern Data	RC:RATPAT
Add RRP in 3-Digit Translator	RC:DIGTRN
Add DN Entry in DN Head Table	RC:DNHT
Build 911 DN Auxiliary Block	RC:LINE

AD	MINISTRATION	98C	Common Equipment (auxiliary unit)							
15. MEASUREME	NTS									
		98R	Emergency Power (initial unit)							
the B91	ne measurements are provided for 1 feature. Standard traffic vailable for peg, usage, overflow,	98Z	Emergency Power (auxiliary unit)							
and maintenance	counts based on the trunk group for the outgoing 911 lines using	91S	Emergency Ringback Feature							
the line access tru	ink circuits. Traffic measurements items A(18) and D(1) in Part 18.	98H	Line Termination Unit—incoming 911 line							
16. CHARGING		980	Line Termination Unit—2-way dial line including transfer circuit							
AUTOMATIC MESS	SAGE ACCOUNTING									
	ll is completed without charge to	98J	Line Termination Unit—2-way tie line including transfer circuit							
not required for S	nating station line. Charging is 211 calls to a PSAP since dedicated es are used. Standard billing to	98X	Line Transfer Units (manual)							
the billing telep	shone number is done for PSAP f provided for standard originating	98Y	Line Transfer Units (dial)							
	(non-911) telephone service.	98D	Power Supply (initial unit)							
UNIFORM SERVICE	E ORDER CODES (USOCs)	98G	Power Supply (auxiliary unit)							
	OCs used for the B911 feature are elow according to the category.	91Z	Switchhook Status Feature							
USOCs are used line access trun	for the 8A Key Telephone System, ks (911 lines), and the class of	91Y	Switchhook Status Feature (additional)							
service.		B. 911 Line Access Trunks								
A. 8A Key Tele	phone System	CODE	DESCRIPTION							
	DESCRIPTION	TGZ	Universal emergency number service 911 trunk							
91P++	Attendant Position—18-button set, includes call transfer and emergency ringback keys	9XL	Universal emergency number service 911 trunk (additional)							
91R++	Attendant Position—30-button set, includes call transfer and emergency	C. Line Class o	f Service							
	ringback keys	CODE	DESCRIPTION							
98V	Call Transfer Feature—switching equipment to connect 911 lines to 2-way lines (initial unit)	91L	Universal emergency number service 911 (with instrument)							
98W	Call Transfer Feature—switching	91 M	Universal emergency number service 911 (without instrument)							
	equipment to connect 911 lines to 2-way lines (additional unit)	91K	Universal emergency number service 911 (hunting or key line							
98A	Common Equipment (initial unit)		with instrument)							

91W

Universal emergency number service 911 (hunting or key line without instrument)

SUPPLEMENTARY INFORMATION

17. GLOSSARY

Attendant

A person, situated at a position on a customer's premises, who serves customer calls.

Attendant position The equipment from which calls requiring assistance can be answered and completed by the attendant.

Business customer A customer requiring other than basic telecommunications service. A business customer is provided one or more attendant positions. Optional telecommunication services may be provided for a business customer. The services provided are based on the business customer's requirements.

Called party hold

An optional B911 customer service which enables the B911 PSAP attendant to retain control of the network connection established for a 911 call originated from a customer line which is served by the same office which serves the B911 PSAP. This service is not available for incoming 911 calls via trunks at the office providing B911 service.

Emergency ringback

An optional B911 customer service which enables the B911 PSAP attendant to ring back a customer line from which a 911 call was complete regardless of the switchhook status of the originating station. Called party hold is a prerequisite for this service. Emergency ringback is not available for incoming 911 calls via trunks at the office providing B911 service.

Forced disconnect

Forced disconnect is a standard service with the B911 feature to allow a PSAP attendant to release any 911 call even though the calling party has not hung This service is provided to prevent dedicated 911 lines from being tied up or jammed.

Municipality

A municipality is primarily an urban political unit having corporate or other recognized status with the power of self-government. As used within this document, a municipality may be a town, city, county, or any other recognized community, area, or district having certain governmental powers and authority.

Public service answering point (PSAP)

A PSAP is an agency or facility designated by a municipality to receive and handle 911 emergency calls.

Switchhook status

An optional B911 customer service which allows the B911 PSAP attendant to visually monitor (by means of supervisory lamps) the switchhook status of a station from which a 911 call is completed. Switchhook status is not available for incoming 911 calls via trunks at the office providing B911 service.

REFERENCES

A. Bell System Practices

- (1) Section 231-090-288—Feature Document— Universal Emergency Service Number 911 Feature Expanded 911 Service 2-Wire No. 1 and No. 1A Electronic Switching Systems
- (2) Section 981-226-110—8A Key Telephone System for Use at 911 Emergency Answering Bureaus Basic Service General Description
- (3) Section 473-310-101—8A Key Telephone System for Use at 911 Emergency Reporting

Bureaus—CALL DIRECTOR Telephone Set—Identification (when published)

- (4) Section 473-310-102—8A Key Telephone System for Use at 911 Emergency Reporting Bureaus—CALL DIRECTOR Telephone Set—Trouble Locating (when published)
- (5) Section 473-310-103—8A Key Telephone System for Use at 911 Emergency Reporting/Answering Bureaus—CALL DIRECTOR® Telephone Set—Method of Operation
- (6) Section 473-310-110-8A Key Telephone System for Use at 911 Emergency Reporting/Answering Bureaus-Installation and Connections
- (7) Section 473-310-100—Public Emergency Reporting Systems—Identification, Installation, Connections, and Maintenance
- (8) Section 812-275-150—8A Key Telephone System 911 Emergency Reporting System Equipment Design Requirements—Station Systems
- (9) Section 780-402-210—Basic Trunk Tables—Wilkinson B and \overline{B} Tables, Trunk Engineering, Network Operations Methods
- (10) Section 231-118-323—Trunk Translation Recent Change Procedures for TG, TGBVT,
 TRK, CFTRF, and TGMEM (CTX-6 Through 1E5 Generic Programs)—2-Wire No. 1 Electronic
 Switching System With HILO 4-Wire Feature
- (11) Section 231-118-324—Rate and Route Translation Recent Change Procedures for NOCNOG, DNHT, NOGRAC, RATPAT, DIGTRN, TOLDIG, CCOL, RI, CHRGX, DITABS, TNDM, IDDD, and TDXD (CTX-6 Through 1E5 Generic Programs)—2-Wire No. 1 Electronic Switching System
- (12) Section 231-118-325—RC Procedures for PSWD, GENT, PSBLK, SUBTRAN, (CTX-6 Through 1E5 Generic Programs)—2-Wire No. 1 Electronic Switching System With HILO 4-Wire Feature
- (13) Section 231-318-303—Trunk Translation Recent Change Procedures for TG, TGBVT, TRK, CFTRK, and TGMEM (Through 1AE4

Generic Program) 2-Wire and HILO 4-Wire No. 1A Electronic Switching System

- (14) Section 231-318-304—Rate and Route
 Translation Recent Change Procedures for
 NOCNOG, DNHT, NOGRAC, RATPAT, DIGTRN,
 TOLDIG, CCOL, RI, CHRGX, DITABS, TNDM,
 IDDD, and TDXD (Through 1AE4 Generic
 Program)—2-Wire No. 1A Electronic Switching
 System
- (15) Section 231-318-305—RC Procedures for PSWD, PSBLK, SUBTRAN, and GENT
 (Through 1AE4 Generic Program)—2-Wire and HILO 4-Wire No. 1A Electronic Switching System
- (16) Section 231-118-335—Line Recent Change Procedures for LINE, TWOPTY, MPTY,
 SCLIST, MLHG, ACT, and CFV—CTX-7, CTX-8,
 1E4, and 1E5 Generic Programs—2-Wire No. 1
 Electronic Switching System
- (17) Section 231-318-302—Line Recent Change Procedures for LINE, TWOPTY, MPTY, SCLIST, MLHG, ACT, and CFV (Through 1AE5 Generic Program)—2-Wire No. 1A Electronic Switching System
- (18) Section 231-120-301—Traffic Measurements—2-Wire No. 1 Electronic Switching System.

B. General Letters

- (1) GL73-04-203—Office of Telecommunications (OTP) National Policy for Emergency Telephone Number 911
- (2) GL73-05-121—Rate Considerations Involved in Providing Basic 911 Service
- (3) GL73-09-013—No. 1 ESS—Development of New Features for Universal Emergency Service Number 911
- (4) GL73-10-060—911 Emergency Service Recommended Rate Treatment of the 911 Emergency Service Trunk
- (5) GL74-04-149—No. 1 ESS—Development of New Features for Universal Emergency Service Number 911

- (6) GL74-12-121—911 Emergency Service— Additional Information on 911 CO Equipment Including No. 2 ESS and Crossbar Tandem
- (7) GL75-05-039—8A Key Telephone System for Basic 911 Service
- (8) GL76-08-292—Marketing of 911 Emergency Service
- (9) GL76-09-034—Rate & Tariff Guidelines for the 8A Key Telephone System for Use With Basic 911 Service
- (10) GL77-07-045—Operating Instruction Manual for 8A Key Attendant's Position
- (11) GL77-09-023—Illustrative Tariff for Universal Emergency Number Service (Basic 911)
- (12) GL77-09-171—Expanded 911 Emergency Service—System Description
- (13) GL78-08-247—Expanded Universal Emergency Service (E911)
- (14) GL77-11-200—Detailed Information on Conversion of Traffic Facilities Practices

and Dial Facilities Practices to the Bell System Practices Series.

C. TTY Input and Output Manuals

- (1) Output Message Manual OM-1A001, No. 1 Electronic Switching System
- (2) Output Message Manual OM-6A001, No. 1A Electronic Switching System
- (3) Input Message Manual IM-1A001, No. 1 Electronic Switching System
- (4) Input Message Manual IM-6A001, No. 1A Electronic Switching System.

D. Other Documentation

- (1) Translation Guide TG-1A
- (2) Translation Output Configuration PA-591003,No. 1 Electronic Switching System
- (3) Translation Output Configuration PA-6A002, No. 1A Electronic Switching System
- (4) Trunk and Service Circuit Engineering Specification J1A063A-1, No. 1 Electronic Switching System.