1) SIG-EXT-07-2017-01 (Registration Functionality not secured)

| Introduction | | |
|--------------|--|--|
| | | |
| | Blipcare web services do not protect the registration functionality for the device which allows an attacker to use an automated script to register all the devices to an account of his/her choice thereby disallowing users of the monitors to register for their devices creating a DOS condition. | |
| | This device acts as a Wireless Blood pressure monitor and is used to measure blood pressure | |
| | levels of a person. | |

| Advisory | | | |
|----------|------|------|--|
| | | | |
| Overview | | | |
| | | | |

Synopsys Software Integrity Group staff identified that Blipcare web services do not protect the registration functionality for the device correctly which allows an attacker to use an automated script to register all the devices to an account of his/her choice thereby disallowing users of the monitors to register for their devices creating a DOS condition. This attack vector will disallow the owners of the device from registering their device with Blipcare to use the mobile or web applications for storing their blood pressure levels.

High Severity Rating

Using CVSS3, it has vector CVSS:3.0/AV:N/AC:L/PR:N/UI:N/S:U/C:L/I:L/A:H/RL:U/RC:R/CR:L/IR:L/AR:H/MAV:N/MAC:L/MPR: N/MUI:N/MS:U/MC:L/MI:L/MA:H

Base Metrics

- Access Vector (AV): Network (N):
- Attack Complexity (AC): Low (L):
- Privileges Required (PR): None (N):
- User Interaction (UI): Required (R):
- Scope (S): Unchanged (U):
- Confidentiality Impact (C): Low (L)
- Integrity Impact (I): Low (L)
- Availability Impact (A): High (H)
- Resulting base score: 8.6 (High)

Temporal Metrics

- Exploit Code Maturity (F):
- Remediation Level (RL): Unavailable (U).
- Report Confidence (RC): Confirmed (C).
- Resulting temporal score: 8.3 (High).

Environmental Metrics

- Confidentiality Requirement (CR): Low (L)
- Integrity Requirement (IR): Low (L)
- Availability Requirement (AR): High (H)
- Resulting environmental score: 9.2 (High).

The final score is thus 8.7 (High).

Vulnerable Versions

.....

All versions of Blipcare Wifi BP monitors up to the latest firmware BP700 10.1 as of 7/20/17 are affected by this vulnerability.

Steps to Reproduce

1) Navigate to Burp Repeater functionality ad copy the HTTPS request below

POST https://wellness.blipcare.com/BlipServiceInterface/webInterface HTTP/1.1

User-Agent: Dalvik/2.1.0 (Linux; U; Android 5.1.1; Nexus 7 Build/LMY47V)

Host: wellness.blipcare.com Connection: Keep-Alive Accept-Encoding: gzip

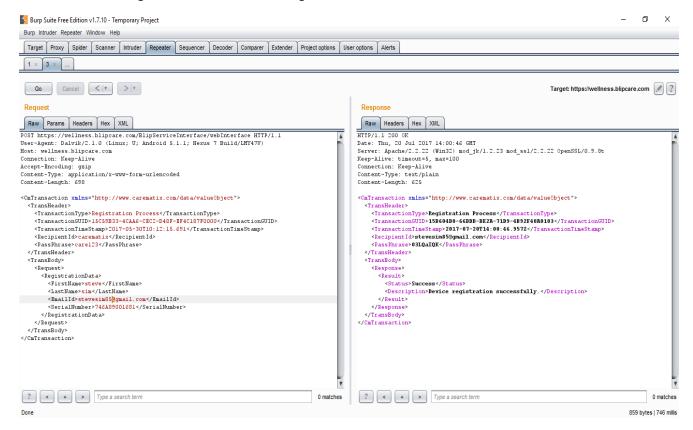
Content-Type: application/x-www-form-urlencoded

Content-Length: 698

- <CmTransaction xmlns="http://www.carematix.com/data/valueObject">
- <TransHeader>
- <TransactionType>Registration Process/TransactionType>
- <TransactionGUID>15C59B33-4CAA6-CEC2-D48F-EF4C187F0000</TransactionGUID>
- <TransactionTimeStamp>2017-05-30T10:12:15.691</TransactionTimeStamp>
- <RecipientId>carematix</RecipientId>
- <PassPhrase>care123</PassPhrase>
- </TransHeader>
- <TransBody>
- <Request>
- <RegistrationData>
- <FirstName>AAA</FirstName>
- <LastName>AAA</LastName>

```
<EmailId>aaa5@gmail.com</EmailId>
  <SerialNumber>746A89001289</SerialNumber>
  </RegistrationData>
  </Request>
  </TransBody>
</CmTransaction>
```

- 2) Observe that the web server responds with Email is registered message which means that the Serial number is valid
- 3) Next modify the email address to your email address and repeat the request and you should see a registration successful message like the one below



It was identified that Blipcare web services do not protect the registration functionality for the device correctly which allows an attacker to use an automated script to register all the devices to an account of his/her choice thereby disallowing users of the monitors to register for their devices creating a DOS condition. This attack vector will disallow the owners of the device from registering their device with Blipcare to use the mobile or web applications for storing their blood pressure levels. The reason for concern is the fact the serial number associated with the device is nothing but the **MAC address** of the network interface which will allow an attacker to easily enumerate them as the first 6 digits of the MAC address belong to a corporation and will

not change so in this case 746A89 belong to Rezolt corporation which makes the Wifi chip for the device. So, an attacker has to enumerate only the last 6 digits and register all of them.



Exploitation

It is very easy for an attacker to execute an attack as all an attacker has to do is create a script that enumerates serial number of the device and jeep on registering them to his/her choice of email address. The problem with this is that device can still connect to Blipcare webservers once allowed to use the user's Wireless network and will record user's blood pressure levels with server. An attacker who has then registered the device serial number will now be able to look at the blood pressure readings of another user. Also, the user of the device when trying to register will not be able to register the device as the server would indicate that registration has already been completed.

This will result in DOS attack as well. The only way a user can reregister for the device is to contact Blipcare support personnel which will increase support costs for the manufacturer if a massive attack is launched against this specific webservice.

| Vulnerability discover | Ϋ́ | | |
|------------------------|----|------|--|
| | | | |
| | | | |

The vulnerability was discovered simply by observing and analyzing the web service provided by Blipcare.

Contact

Direct questions to Mandar Satam Sr. Sec Researcher Synopsys SIG, satam@synopsys.com

Remediation

The identified issue can be resolved by using a CAPTCHA to prevent automated enumeration of the device serial numbers. Also serial number of the device should be something different than the MAC address of the device and there should be some synchronization between a device connecting to Blipcare servers and user trying to register the device using the mobile application.

2) SIG-EXT-07-2017-02 (No Account lockout is enabled)

Introduction

Blipcare web services do not protect the login functionality for the cloud web services which allows an attacker to use an automated script to brute-force credentials for logging into the mobile cloud application. This device acts as a Wireless Blood pressure monitor and is used to measure blood pressure levels of a person.

| Advisory | | |
|----------|------|------|
| | | |
| Overview | | |
| Overview | | |

Synopsys Software Integrity Group staff identified Blipcare web services do not protect the login functionality for the cloud web services which allows an attacker to use an automated script to brute-force credentials for logging into the mobile cloud application. This attack vector will allow an attacker to compromise the confidentiality of the data maintained by the blipcare servers ad gain access to user's blood pressure levels and personal information.

Critical Severity Rating

Using CVSS3, it has vector CVSS:3.0/AV:N/AC:L/PR:N/UI:N/S:U/C:H/I:H/A:N/RL:U/RC:R/CR:H/IR:H/MAV:N/MAC:L/MPR:N/MUI:N/MS:U/MC:H/MI:H/MA:N

Base Metrics

- Access Vector (AV): Network (N):
- Attack Complexity (AC): Low (L):
- Privileges Required (PR): None (N):
- User Interaction (UI): None (N):
- Scope (S): Unchanged (U):
- Confidentiality Impact (C): High (H)

- Integrity Impact (I): High (H)
- Availability Impact (A): None (N)
- Resulting base score: 9.1 (Critical)

Temporal Metrics

- Exploit Code Maturity: Functional (F)
- Remediation Level (RL): Unavailable (U).
- Report Confidence (RC): Confirmed (C).
- Resulting temporal score: 8.5 (High).

Environmental Metrics

- Confidentiality Requirement (CR): High (H)
- Integrity Requirement (IR): High (H)
- Availability Requirement (AR): None (N)
- Resulting environmental score: 9.2 (Critical).

The final score is thus 9 (Critical).

Vulnerable Versions

All versions of Blipcare Wifi BP monitor up to the latest firmware BP700 10.1 as of 7/20/17 are affected by this vulnerability.

Steps to Reproduce

1) Navigate to Burp Repeater functionality ad copy the HTTPS request below

POST https://wellness.blipcare.com/BlipServiceInterface/webInterface HTTP/1.1

User-Agent: Dalvik/2.1.0 (Linux; U; Android 5.1.1; Nexus 7 Build/LMY47V)

Host: wellness.blipcare.com Connection: Keep-Alive Accept-Encoding: gzip

Content-Type: application/x-www-form-urlencoded

Content-Length: 468

<CmTransaction xmlns="http://www.carematix.com/data/valueObject">

- <TransHeader>
- <TransactionType>User Data</TransactionType>
- <TransactionGUID>15C59B52-FA514-29F6-035B-8DCD137F0000</TransactionGUID>
- <TransactionTimeStamp>2017-05-30T10:14:25.445</TransactionTimeStamp>
- <RecipientId>[Use your email address]/RecipientId>
- <PassPhrase>Use incorrect password</PassPhrase>
- </TransHeader>

```
<TransBody>
<Request></Request>
</TransBody>
</CmTransaction>
```

- 2) Repeat the request more than 15 times with an incorrect password
- 3) Now replace the password with the valid value for your account
- 4) Observer that the request goes through indicating that user's account is not locked out

```
POST https://wellness.blipcare.com/BlipServiceInterface/webInterface HTTP/1.1
                                                                                                                                                                                                                                          HTTP/1.1 200 0K
                                                                                                                                                                                                                                           Date: Thu. 20 Jul 2017 14:52:21 GMT
User-Agent: Dalvik/2.1.0 (Linux; U; Android 5.1.1; Nexus 7 Build/LMY47V)
                                                                                                                                                                                                                                          Server: Apache/2.2.22 (Win32) mod_jk/1.2.23 mod_ss1/2.2.22 OpenSSL/0.9.8t
Host: wellness.blipcare.com
Connection: Keep-Alive
                                                                                                                                                                                                                                           Keep-Alive: timeout=5. max=100
                                                                                                                                                                                                                                          Connection: Keep-Alive
Accept-Encoding: gzip
Content-Type: application/x-www-form-urlencoded
                                                                                                                                                                                                                                           Content-Type: text/plain
Content-Length: 469
                                                                                                                                                                                                                                           Content-Length: 622
<CmTransaction xmlns="http://www.carematix.com/data/value0bject">
                                                                                                                                                                                                                                           <CmTransaction xmlns="http://www.carematix.com/data/value0bject">
     <TransHeader>
                                                                                                                                                                                                                                               <TransHeader>
          <TransactionType>User Data</TransactionType>
                                                                                                                                                                                                                                                    <TransactionType>User Data</TransactionType>
          <TransactionGUID>15C59B52-FA514-29F6-035B-8DCD137F0000/TransactionGUID>
                                                                                                                                                                                                                                                    <TransactionGUID>15D607C3-EBE44-1F31-47E3-23CF70R0103</fransactionGUID>
         <TransactionTimeStamp>2017-05-30T10:14:25.445/TransactionTimeStamp>
                                                                                                                                                                                                                                                    \verb| <TransactionTimeStamp>2017-07-20T14:52:21.566Z < /TransactionTimeStamp>| <TransactionTimeStamp>| 
         <RecipientId>
                                                            @gmail.com</RecipientId>
                                                                                                                                                                                                                                                    <RecipientId>:
                                                                                                                                                                                                                                                                                                      :@gmail.com</RecipientId>
                                               QmKa</PassPhrase>
                                                                                                                                                                                                                                                                                        OmKa</PassPhrase>
         <PassPhrase>
                                                                                                                                                                                                                                                   <PassPhrase>
     </TransHeader>
                                                                                                                                                                                                                                                </TransHeader>
     <TransBody>
                                                                                                                                                                                                                                               <TransBody>
         <Request></Request>
                                                                                                                                                                                                                                                    <Response>
     </TransBody>
                                                                                                                                                                                                                                                         <Result Id="-1">
</CmTransaction>
                                                                                                                                                                                                                                                              <Status>Failure</Status>
                                                                                                                                                                                                                                                              <Description>UserName or Password is not valid</Description>
                                                                                                                                                                                                                                                        </Result>
                                                                                                                                                                                                                                                    </Response>
                                                                                                                                                                                                                                               </TransBody>
                                                                                                                                                                                                                                           </CmTransaction>
```

Synopsys Software Integrity Group staff identified Blipcare web services do not protect the login functionality for the cloud web services which allows an attacker to use an automated script to brute-force credentials for logging into the mobile cloud application. This attack vector will allow an attacker to compromise the confidentiality of the data maintained by the blipcare servers ad gain access to user's blood pressure levels and personal information

Exploitation

It is very easy for an attacker to execute an attack as all an attacker has to do is create a script that enumerates the email addresses registered with the web server using the registration request and having a valid serial number as below.

POST https://wellness.blipcare.com/BlipServiceInterface/webInterface HTTP/1.1 User-Agent: Dalvik/2.1.0 (Linux; U; Android 5.1.1; Nexus 7 Build/LMY47V) Host: wellness.blipcare.com

```
Connection: Keep-Alive
Accept-Encoding: gzip
Content-Type: application/x-www-form-urlencoded
Content-Length: 698
<CmTransaction xmlns="http://www.carematix.com/data/valueObject">
 <TransHeader>
  <TransactionType>Registration Process/TransactionType>
  <TransactionGUID>15C59B33-4CAA6-CEC2-D48F-EF4C187F0000</TransactionGUID>
  <TransactionTimeStamp>2017-05-30T10:12:15.691</TransactionTimeStamp>
  <RecipientId>carematix</RecipientId>
  <PassPhrase>care123</PassPhrase>
 </TransHeader>
 <TransBody>
  <Request>
   <RegistrationData>
    <FirstName>AAA</FirstName>
   <LastName>AAA</LastName>
    <EmailId>aaa5@gmail.com</EmailId>
    <SerialNumber>746A89001589</SerialNumber>
   </RegistrationData>
  </Request>
</TransBody>
</CmTransaction>
```

```
POST https://wellness.blipcare.com/BlipServiceInterface/webInterface HTTP/1.1
User-Agent: Dalvik/2.1.0 (Linux; U; Android 5.1.1; Nexus 7 Build/LMY47V)
                                                                                                    Date: Thu, 20 Jul 2017 14:57:00 GMT
Host: wellness.blipcare.com
                                                                                                    Server: Apache/2.2.22 (Win32) mod_jk/1.2.23 mod_ss1/2.2.22 OpenSSL/0.9.8t
Connection: Keep-Alive
                                                                                                    Keep-Alive: timeout=5, max=100
Accept-Encoding: gzip
                                                                                                    Connection: Keep-Alive
Content-Type: application/x-www-form-urlencoded
                                                                                                    Content-Type: text/plain
Content-Length: 696
                                                                                                    Content-Length: 703
<CmTransaction xmlns="http://www.carematix.com/data/value0bject">
                                                                                                    <CmTransaction xmlns="http://www.carematix.com/data/valueObject">
  <TransHeader>
                                                                                                       <TransHeader>
    <TransactionType>Registration Process</TransactionType>
                                                                                                         <TransactionType>Registration Process</TransactionType>
    <TransactionGUID>15C59B33-4CAA6-CEC2-D48F-EF4C187F0000/TransactionGUID>
                                                                                                         <TransactionGUID>15D60807-FCB88-1E46-5390-AFBB810A0103/TransactionGUID>
    <TransactionTimeStamp>2017-05-30T10:12:15.691/TransactionTimeStamp>
                                                                                                         <TransactionTimeStamp>2017-07-20T14:57:00.363Z</TransactionTimeStamp>
    <RecipientId>carematix</RecipientId>
                                                                                                         <RecipientId>carematix</RecipientId>
    <PassPhrase>care123</PassPhrase>
                                                                                                         <PassPhrase>care123</PassPhrase>
  </TransHeader>
                                                                                                       </TransHeader>
  <TransBody>
                                                                                                       <TransBody>
    <Request>
                                                                                                         <Response>
      <RegistrationData>
                                                                                                           <Result Id="-1">
        <FirstName>AAA</FirstName>
                                                                                                             <Status>Failure</Status>
        <LastName>AAA</LastName>
                                                                                                             <Description>This email id is already registered</Description>
     <EmailId>
                           gmail.com</EmailId>
                                                                                                             <Description>Device Serial Number is already registered/Description>
        <SerialNumber>746A89001589</SerialNumber>
                                                                                                          </Result>
      </RegistrationData>
                                                                                                         </Response>
    </Request>
                                                                                                      </TransBody>
  </TransBody>
                                                                                                    </CmTransaction>
</CmTransaction>
```

Once a collection of email addresses is completed. Then an attacker can easily brute force the credentials of the cloud application and get access to user's sensitive information and the blod pressure level measurements.

| | Vulnerability discovery | | | |
|---|---|--|--|--|
| | The vulnerability was discovered simply by observing and analyzing the web service provided by Blipcare. | | | |
| | Contact | | | |
| | Direct questions to Mandar Satam Sr. Sec Researcher Synopsys SIG, satam@synopsys.com Remediation | | | |
| | The identified issue can be resolved by using a CAPTCHA to prevent automated enumeration of the device serial numbers. Also, web service should not allow to identify if a user email address is registered with the servers by providing valid error messages. | | | |
|) | SIG-EXT-07-2017-03 (HTTP requests/responses travels in clear text) CVE-2017-11578 | | | |
| | Introduction | | | |
| | Recently, it was discovered as a part of the research on IoT devices in the most recent firmware for Blipcare device that the device allows to connect to web management interface on a non-SSI connection using plain text HTTP protocol. The user uses the web management interface of the device to provide the user's Wifi credentials so that the device can connect to it and have Internet access. This device acts as a Wireless Blood pressure monitor and is used to measure blood pressure levels of a person. | | | |
| | Advisory | | | |
| | Overview | | | |

Synopsys Software Integrity Group staff discovered as a part of the research on IoT devices in the most recent firmware for Blipcare device that the device allows to connect to web management interface on a non-SSL connection using plain text HTTP protocol. The user uses the web management interface of the device to provide the user's Wifi credentials so that the

device can connect to it and have Internet access. This device acts as a Wireless Blood pressure monitor and is used to measure blood pressure levels of a person. This allows an attacker who is connected to the Blipcare's device wireless network to easily sniff these values using a MITM attack.

High Severity Rating

Using CVSS3, it has vector CVSS:3.0/AV:A/AC:L/PR:N/UI:N/S:U/C:H/I:L/A:N/RL:U/RC:R/CR:H/IR:L/MAV:A/MAC:L/MPR:N/M UI:N/MS:U/MC:H/MI:L/MA:N

Base Metrics

- Access Vector (AV): Adjacent Network (A):
- Attack Complexity (AC): Low (L):
- Privileges Required (PR): None (N):
- User Interaction (UI): None (N):
- Scope (S): Unchanged (U):
- Confidentiality Impact (C): High (H)
- Integrity Impact (I): Low (L)
- Availability Impact (A): None (N)
- Resulting base score: 7.1 (High)

Temporal Metrics

- Exploit Code Maturity (P)
- Remediation Level (RL): Unavailable (U).
- Report Confidence (RC): Confirmed (C)
- Resulting temporal score: 6.9 (Medium).

Environmental Metrics

- Confidentiality Requirement (CR): High (H)
- Integrity Requirement (IR): Low (L)
- Availability Requirement (AR): None (N)
- Resulting environmental score: 8.1 (High).

| The final score is thus 7.3 (High). | |
|---|----------------|
| Vulnerable Versions | |
| All versions of Blipcare Wifi BP monitors up to the latest firmware BP700 10.1 as affected by this vulnerability. | of 7/20/17 are |
| Steps to Reproduce | |

- 1) Connect to the Blipcare device's wireless network called "Blip"
- 2) Ensure that browser is configured to use a man in the middle proxy tool such as burpsuite or fiddler
- 3) Navigate to http://192.168.10.1
- 4) Enter the value of your Wireless SSID and its password
- 5) Observe that the value is sent in clear text

```
POST <a href="http://192.168.101.1/connect?net=0&dhcp=1&ssid=Mandar&auth=4194308&wphrase=thisiswhatitis">http://192.168.101.1</a>
Connection: keep-alive
Content-Length: 0
User-Agent: Mozilla/5.0 (Windows NT 10.0; Win64; x64) AppleWebKit/537.36 (KHTML, like Gecko) Chrome/58.0.3029.110 S
Origin: <a href="http://192.168.101.1">http://192.168.101.1</a>
Accept: */*
Referer: <a href="http://192.168.101.1/">http://192.168.101.1/</a>
Accept-Encoding: gzip, deflate
Accept-Language: en-US,en;q=0.8
```

It was discovered as a part of the research on IoT devices in the most recent firmware for Blipcare device that the device allows to connect to web management interface on a non-SSL connection using plain text HTTP protocol. The user uses the web management interface of the device to provide the user's Wifi credentials so that the device can connect to it and have Internet access. This device acts as a Wireless Blood pressure monitor and is used to measure blood pressure levels of a person. This allows an attacker who is connected to the Blipcare's device wireless network to easily sniff these values using a MITM attack.

Exploitation

An attacker that is in vicinity of the Wifi signal provided by Blipcare device can connect to the wireless network provided by that device and easily perform an ARP spoofing attack to establish a MITM position. This will allow an attacker to easily steal the credentials for user's Wifi network. Also since the Blipcare device uses Open Wifi network requiring no authentication/encryption an attacker can use open source Wireless sniffing tools such as Kismet and a cheap laptop or mobile device and easily sniff this data very without even needing to establish the MITM position.

| Vulnerability | discovery | |
|---------------|-----------|--|
| | | |

The vulnerability was discovered simply by performing a web application pentest against the web management interface of the device.

| | Contact | | | | | |
|---|--|--|--|--|--|--|
| Direct questions to Mandar Satam Sr. Sec Researcher Synopsys SIG, satam@synopsys Remediation | | | | | | |
| | It is necessary that the device only allows to communicate on SSL enabled ports. | | | | | |
| 4) | SIG-EXT-07-2017-04 (Device provides Open Wifi for communication) CVE-2017-11579 | | | | | |
| | Introduction | | | | | |
| | Recently, it was discovered as a part of the research on IoT devices in the most recent firmware for Blipcare device that the device provides an open Wireless network called "Blip" for communicating with the device. The user connects to this open Wireless network and uses the web management interface of the device to provide the user's Wifi credentials so that the | | | | | |

Advisory
----Overview

monitor and is used to measure blood pressure levels of a person.

Synopsys Software Integrity Group staff discovered as a part of the research on IoT devices in the most recent firmware for Blipcare device that the device provides an open Wireless network called "Blip" for communicating with the device. The user connects to this open Wireless network and uses the web management interface of the device to provide the user's Wifi credentials so that the device can connect to it and have Internet access. This device acts as a Wireless Blood pressure monitor and is used to measure blood pressure levels of a person. This allows an attacker who is in vicinity of Wireless signal generated by the Blipcare device to easily sniff the credentials. Also an attacker can connect to the open wireless network "Blip" exposed by the device and modify the HTTP response presented to the user by the device to execute

device can connect to it and have Internet access. This device acts as a Wireless Blood pressure

other attacks such as convincing the user to download and executing a a malicious binary that would infect a user's computer or mobile device with malware.

High Severity Rating

Using CVSS3, it has vector CVSS:3.0/AV:A/AC:L/PR:N/UI:N/S:U/C:H/I:L/A:N/RL:U/RC:R/CR:H/IR:L/MAV:A/MAC:L/MPR:N/M UI:N/MS:U/MC:H/MI:L/MA:N

Base Metrics

- Access Vector (AV): Adjacent Network (A):
- Attack Complexity (AC): Low (L):
- Privileges Required (PR): None (N):
- User Interaction (UI): None (N):
- Scope (S): Unchanged (U):
- Confidentiality Impact (C): High (H)
- Integrity Impact (I): Low (L)
- Availability Impact (A): None (N)
- Resulting base score: 7.1 (High)

Temporal Metrics

- Exploit Code Maturity (P)
- Remediation Level (RL): Unavailable (U).
- Report Confidence (RC): Confirmed (C)
- Resulting temporal score: 6.9 (Medium).

Environmental Metrics

- Confidentiality Requirement (CR): High (H)
- Integrity Requirement (IR): Low (L)
- Availability Requirement (AR): None (N)
- Resulting environmental score: 8.1 (High).

The final score is thus 7.3 (High).

Vulnerable Versions

All versions of Blipcare Wifi BP monitors up to the latest firmware BP700 10.1 as of 7/20/17 are affected by this vulnerability.

Steps to Reproduce

| Connect to the Blipcare device's wireless network called "Blip" Observe that no password is required to connect to wireless network |
|---|
| Vulnerability Description |
| We discovered as a part of the research on IoT devices in the most recent firmware for Blipcare device that the device provides an open Wireless network called "Blip" for communicating with the device. The user connects to this open Wireless network and uses the web management interface of the device to provide the user's Wifi credentials so that the device can connect to it and have Internet access. This device acts as a Wireless Blood pressure monitor and is used to measure blood pressure levels of a person. This allows an attacker who is in vicinity of Wireless signal generated by the Blipcare device to easily sniff the credentials. Also, an attacker can connect to the open wireless network "Blip" exposed by the device and modify the HTTP response presented to the user by the device to execute other attacks such as convincing the user to download and executing a a malicious binary that would infect a user's computer or mobile device with malware. Exploitation |
| Since the Blipcare device uses Open Wifi network requiring no authentication/encryption an attacker can use open source Wireless sniffing tools such as Kismet and a cheap laptop or mobile device and easily sniff this data very without even needing to establish the MITM position. Also an attacker can modify the HTTP response provided by the device to attack the user's systems to be infected by malware or trojan of any kind and thus compromise user's systems as well. Vulnerability discovery |
| The vulnerability was discovered simply by performing a web application pentest against the web management interface of the device. Contact |
| Direct questions to Mandar Satam Sr. Sec Researcher Synopsys SIG, satam@synopsys.com |

Remediation

It is necessary that the device only allows to communicate on SSL enabled ports.

5) SIG-EXT-07-2017-05 (Insecure Data Storage: Clear text credentials)

| Introduction |
|--|
| Recently it was identified that the iOS/Android applications "Blipcare" provided by Blipcare Technologies have been storing the credentials of the device clear text which can easily be obtained by an attacker who has gained access to the device physically or remotely using some kind of malware. This was identified as a part of the research on IoT devices in the most recent firmware for Blipcare Wireless blood pressure monitor devices. This device acts as a Wireless Blood pressure monitor and is used to measure blood pressure levels of a person. |
| Advisory |
| Overview |

Synopsys Software Integrity Group staff identified that the iOS/Android applications "Blipcare" provided by Blipcare Technologies have been storing the credentials of the device clear text which can easily be obtained by an attacker who has gained access to the device physically or remotely using some kind of malware. This was identified as a part of the research on IoT devices in the most recent firmware for Blipcare Wireless blood pressure monitor devices. The issue exists in the most recent iOS/Android application installed by the researchers on 7/19/17. All the application versions prior to that are vulnerable.

High Severity Rating

Using CVSS3, it has vector CVSS:3.0/AV:A/AC:L/PR:L/UI:N/S:U/C:H/I:H/A:N/E:F/RL:U/RC:R/CR:H/IR:H/MAV:A/MAC:L/MPR:L/MUI:N/MS:U/MC:H/MI:H/MA:N

Base Metrics

- Access Vector (AV): Adjacent (A)
- Access Complexity (AC): Low (L)
- Privileges Required (PR): Low (L)
- User Interaction (UI): None (N):
- Scope (S): Unchanged (U):
- Confidentiality Impact (C): High (H):

- Integrity Impact (I): High (H):
- Availability Impact (A): None (N):
- Resulting base score: 7.3 (High)

Temporal Metrics

- Exploit Code Maturity: Functional (F)
- Remediation Level (RL): Unavailable (U).
- Report Confidence (RC): Confirmed (C)
- Resulting temporal score: 6.8 (Medium).

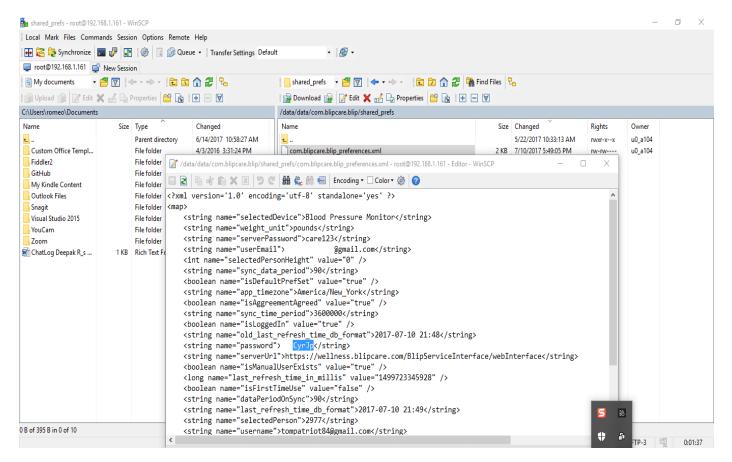
Environmental Metrics

- Confidentiality Requirement (CR): High (H):
- Integrity Requirement (IR): High (H):
- Availability Requirement (AR): None (N)
- Resulting environmental score: 7.5 (High).

The final score is thus 7.2 (High).

| Vulnerable Versions |
|---|
| |
| All versions of myDlink-Lite application up to the latest version contain the vulnerability |
| Steps to Reproduce |
| |
| |

- 1) Navigate to /data/data/com.blipcare.blip/shared_preferences/com.blipcare.blip_preferences.xml file
- 2) Observe the clear text in the password and userEmail attributes of the XML file

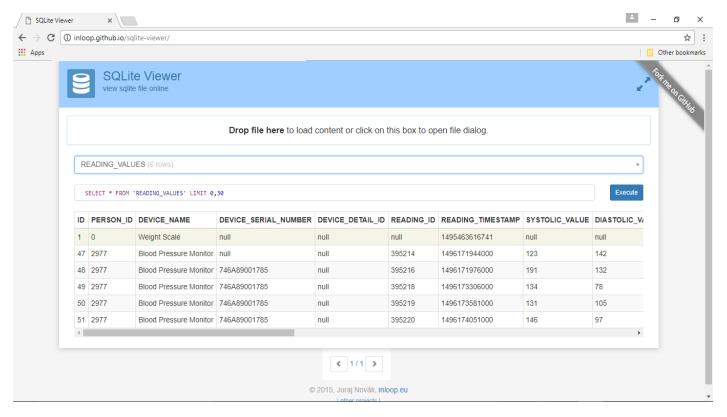


Finally, we decided to focus on the final attack surface which is any data that the mobile application stores in the device in clear text that can allow an attacker to take control of the device in any way. This specific issue is not new for mobile application developers and we have seen that this issue has plagued a large number of mobile devices that range from commercial to social network based mobile applications. As IoT manufacturers race to be a part of creating mobile applications for their devices, they need to be aware of the risk that is introduced by insecurely storing sessions tokens or credentials used to control cloud services by these mobile applications. In case of Blipcare mobile application, it was identified that the application stores a user's username and a password in clear text on the device. This is enough for an attacker who has physical access to a user's device or a malware application that is able to root/jailbreak the device and is able to grab the file to gain access to user's credentials without any hindrance.

Exploitation

An attacker who has been able to gain access to the user's device physically can root the device and then be able to access the file com.blipcare.blip_preferences.xml located in /data/data/com.blipcare.blip/shared_preferences folder on a iOS device. Also, as discussed earlier, a malware application installed by a user accidentally can also allow a remote attacker to

jailbreak/root the device and then be able to grab the file with clear text credentials which would allow an attacker to control the user's Blipcare cloud account. Also, the application stores user's blood pressure measurements, device serial number and his personal information in the database file called "blip_data.sqlite" on the device as well.



Similarly, files stored on an iOS device can also be exploited in the similar fashion.

Vulnerability discovery

The vulnerability was discovered by manual pentesting the mobile application provided by Blipcare technologies.

Contact

Direct questions to Mandar Satam, Sr. Sec Researcher Synopsys SIG, satam@synopsys.com

Remediation

It is necessary that the application uses PBKDF2 encryption based mechanisms to store the credentials of the device.

6) SIG-EXT-07-2017-06 (Memory Corruption) -- CVE-2017-11580

| Introduction | | |
|--------------|------|--|
| | | |
| | | |

Recently, it was discovered as a part of the research on IoT devices in the most recent firmware for Blipcare device that the device suffers from a memory corruption issue after a large HTTP request is sent to the device. This device acts as a Wireless Blood pressure monitor and is used to measure blood pressure levels of a person.

| Advisory | | |
|----------|------|------|
| Overview | | |

Synopsys Software Integrity Group staff discovered as a part of the research on IoT devices in the most recent firmware for Blipcare device that the device suffers from a memory corruption issue after a large HTTP request is sent to the device. This device acts as a Wireless Blood pressure monitor and is used to measure blood pressure levels of a person. This allows an attacker who is connected to the Blipcare's device wireless network to corrupt the memory which can cause the device to become unresponsive or even execute code in the memory.

High Severity Rating

Using CVSS3, it has vector CVSS:3.0/AV:A/AC:L/PR:N/UI:N/S:U/C:H/I:L/A:N/RL:U/RC:R/CR:H/IR:L/MAV:A/MAC:L/MPR:N/M UI:N/MS:U/MC:H/MI:L/MA:N

Base Metrics

- Access Vector (AV): Adjacent Network (A):
- Attack Complexity (AC): Low (L):
- Privileges Required (PR): None (N):
- User Interaction (UI): None (N):
- Scope (S): Unchanged (U):
- Confidentiality Impact (C): High (H)
- Integrity Impact (I): Low (L)
- Availability Impact (A): None (N)
- Resulting base score: 7.1 (High)

Temporal Metrics

- Exploit Code Maturity (P)
- Remediation Level (RL): Unavailable (U).
- Report Confidence (RC): Confirmed (C)

• Resulting temporal score: 6.9 (Medium).

Environmental Metrics

- Confidentiality Requirement (CR): High (H)
- Integrity Requirement (IR): Low (L)
- Availability Requirement (AR): None (N)
- Resulting environmental score: 8.1 (High).

The final score is thus 7.3 (High).

Vulnerable Versions

All versions of Blipcare Wifi BP monitors up to the latest firmware BP700 10.1 as of 7/20/17 are affected by this vulnerability.

Steps to Reproduce

- 1) Connect to the Blipcare device's wireless network called "Blip"
- 2) Use the python code below to send the request to the device

```
import urllib2
import urllib

url = 'http://192.168.101.1/'+"A"*5000+"B"*5000+"C"*5000

req = urllib2.Request(url)
urllib2.urlopen(req)
```

3) Observe that the device does not respond to any ping requests or web requests as below

```
C:\Security\sqlmap>ncat -n -v 192.168.101.1 80
Ncat: Version 7.12 ( https://nmap.org/ncat )
Ncat: .

C:\Security\sqlmap>ping 192.168.101.1

Pinging 192.168.101.1 with 32 bytes of data:
Request timed out.
Request timed out.

Ping statistics for 192.168.101.1:
    Packets: Sent = 2, Received = 0, Lost = 2 (100% loss),
Control-C
^C
C:\Security\sqlmap>ncat -n -v 192.168.101.1 80
Ncat: Version 7.12 ( https://nmap.org/ncat )
^C
```

We believe that medical devices are important aspects in case of patient and people's lives. It is necessary that these devices should be resilient to a lot of attacks that other IoT devices usually are susceptible too. Although not as bad as a lot of other devices that we have looked we did identify one instance of possible memory corruption that results in Denial of Service. We identified that when connected to "Blip" open wireless connection provided by the device, if a large string was sent as a part of the HTTP request in any part of the HTTP headers, the device could become completely unresponsive. We presume this happens as the memory footprint provided to this device is very small. According to the specs from Rezolt the Wifi module only has 256k of memory. As a result, an incorrect string copy operation using either memcpy, strcpy or any of their other variants could result in filling up the memory space allocated to the function executing and this would result in memory corruption.

To test the theory, we modified the demo application provided by the Cypress WICED SDK and introduced an incorrect "memcpy" operation and used the compiled application on the evaluation board provided by Cypress semiconductors with exactly the same Wifi SOC. The results were identical where the device would completely stop responding to any of the ping or web requests. This makes us believe strongly that the issue at hand is memory corruption and can allow code execution.

```
File Edit Source Refactor Navigate Search Project Run WICED Platform Window Help
                                                                                  🗂 🔻 🔚 📳 🔻 🔦 🔻 📠 🔯 🕪 💵 🔳 🕦 🕫 🚜 👼 🎉 🛚 43xxx_Wi-Fi
© C/C++
     smtp.c smtp.h email.c tcpip.c
                                                wiced utilities.h
                                                                   587
                                                                                                                                  (i) (i) (ii)
     588⊖ static int process_wps_go( void* socket, char * params, int params_len )
                                                                                                                                                ▣
     589 {
                                                                                                                                 ▶ 👺 43xxx_Wi-Fi
      590
             char buff[200];
      591
             WPRINT APP INFO(("I am inside the wps go\n"));
      592
             /* client has signalled to start client mode via WPS. */
      593
                                                                                                                                                *
             /* Check if parameter is SSID */
      594
             if ( ( strlen( PIN_FIELD_NAME ) + 1 < params_len ) &&</pre>
      595
                                                                                                                                                =6
     596
597
598
                  ( 0 == strncmp( params, PIN_FIELD_NAME "=", strlen( PIN_FIELD_NAME ) + 1 ) ) )
                                                                                                                                                100
                 appliance_config.config_type = CONFIG_WPS_PIN;
      599
      600
                 params += strlen( PIN FIELD NAME ) + 1;
      601
                 int pinlen = 0;
      602
                  /* find length of pin */
      603
                 while ( ( params[pinlen] != '&' ) &&
                          params[pinlen] != '\n' ) &&
params[pinlen] != ' ' ) &&
      604
      605
     606
607
                         ( params_len > 0 ) )
      608
                     pinlen++:
      609
                     params len--;
      610
      611
               memcpy( &buff, params, pinlen );
      612
                 WPRINT_APP_INFO(("This is my addition\n"));
     e613
                 memcpy( &appliance_config.vals.wps_pin.pin, params, pinlen );
                                                                        Writable
                                                                                      Smart Insert 611:22
                                                                                                                               at to this VM, move the mouse pointer inside or press Ctrl+G.
```

| Exploitation | | | |
|---|--|--|--|
| | | | |
| In this case, the exploit is trivial, it is very easy for an attacker in the proximity of Wireless signal emitted by the device to connect to the Open wireless network "Blip" exposed by the device and then send large payload to it which would allow an attacker to corrupt the memory of the device. | | | |
| Vulnerability discovery | | | |
| | | | |
| The vulnerability was discovered simply by performing a web application pentest against the web management interface of the device and observing the responses from the device. | | | |
| Contact | | | |
| | | | |
| Direct questions to Mandar Satam Sr. Sec Researcher Synopsys SIG, satam@synopsys.com | | | |
| Remediation | | | |
| | | | |
| | | | |

It is necessary that the device enforces string length requirements for all the data that the device consumes.